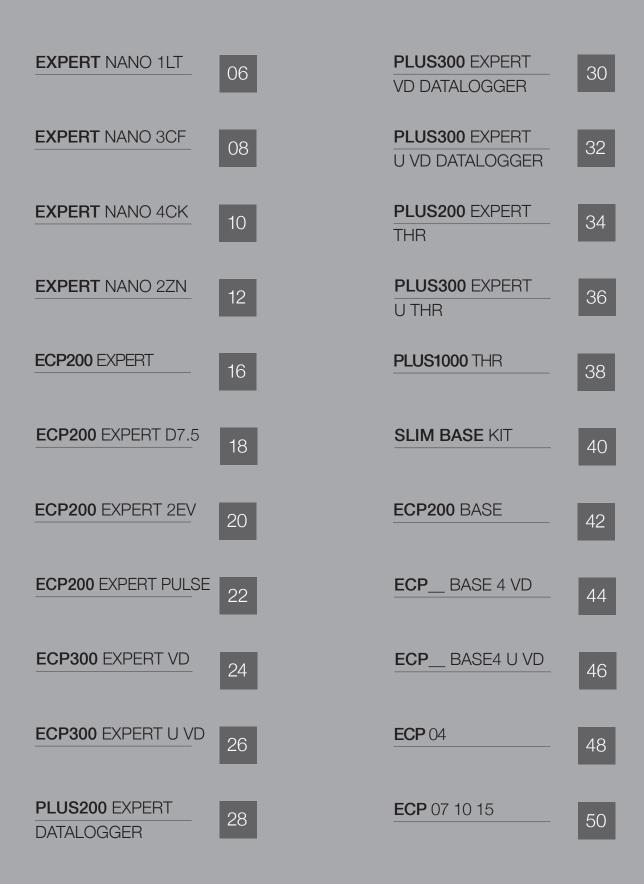




PRODUCTS INDEX





ECP VD	52	PLUS100 THR	76
ECP VD CR	54	PLUS100 AB	78
ECP2000 VD CR	56	VISION TOUCH PAN	80
NANO VD	58	PLUS100 PAN	82
NANO U VD	60	VISION 2PLT	84
DIN NANO 4CK	-	PLUS100 2PLT	86
PEV PULSE	64	ECP APE 03	88
	66	PLUS EXPERT DL3 DATALOGGER	90
DIN NANO 3RK	68	TELENET	92
VISION SC 600	70	TWM3 T P UR	94
VISION TOUCH THR	72	TWM3 IO	96
VISION THR	74	EXPERT GSM	98

COOL HOT SMALL.

EXPERT NANO NEW FROM EXPERT GENERATION

*

Expert nano

Stand-by

Stand-by

*

Expert nano

Set

Expert nano





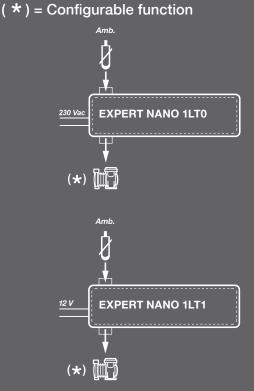
The EXPERT NANO 1LT is a 1 relay electronic thermoregulator designed to control static refrigeration units operating at normal temperature with off-cycle defrosting (to stop compressor). It is fitted with one analogic input for NTC/PTC temperature probes and one relay for the control of the compressor. The regulator can be also configured for heat application.



APPLICATIONS

• Control of refrigerated counters, display windows and refrigeration units.


CONNECTION DIAGRAMS



- Can be configured for hot or cold applications.
- Off-cycle defrosting can be set on the basis of frequency or duration.
- Key operated manual START/STOP defrosting.
- Key operated ON/OFF.
- Display/adjustment of temperature with decimal point.
- Flat front surface for easy cleaning anc keys of ample dimension which can be customized with various colours (on request).
- High brightness display with increased icons and figures.
- PEGO programming philosophy guaranteeing immediate start-up.
- IP65 front protection. Two-fold fastening options: clips / screws.
- Relay capacity and power depending on model.

THERMOSTATS EXPERT NANO SERIES





93

(*) Only for EXPERT NANO 1LT02 and 1LT12

TECHNICAL CHARACTERISTICS	EXPERT NANO 1LT01	EXPERT NANO 1LT02	EXPERT NANO 1LT11	EXPERT NANO 1LT12
DIMENSIONS		93 X 37 mm depth 59 mm		
DRILL HOLE TEMPLATE		71 X 29 mm (+0,2/-0,1 mm)	
INSTALLATION	In fron	t of board by means of rear	fastening clips or two front	screws
CASING	Plastic PC+/	ABS UL94 V-0 body, PC trai	nsparent front, Key panel P	C or PC+ABS
INSULATION TYPE		Cla	ss II	
FRONT PROTECTION RATING		IP65 with front b	poard installation	
POWER SUPPLY	230 VAC ~ +10/	′-15% 50/60 Hz	12 VAC ~ +10/-15% 50/60 12 VDC +10/-15% class	
ABSORBED POWER		3 VA	max	
OPERATING TEMPERATURE		-5÷55°C - humidity < 90% Rel. Hum. Not condensing		
STORAGE TEMPERATURE		-20÷70°C - humidity < 90% Rel. Hum. Not condensing		
UNSUITABLE OPERATING ENVIRONMENTS	Environments with strong vibrations or impacts; aggressive, polluted or corrosive atmospheres, exposure to direct solar radiation, explosive atmospheres or flammable gas.			
DISPLAY	3-Digit with sign, decimal point and LED status indicators			
RESOLUTION	0,1 °C.			
PROBE PRECISION (electronic)	± 0,5 °C			
READING RANGE	-45÷99 °C			
CONNECTIONS	Screw fixed clamps	Screw removable clamps	Screw fixed clamps	Screw removable clamps
SOFTWARE CLASS	A / Parameters saved on non-volatile memory (EEPROM)			
	INPUTS			
ANALOGUE INPUTS	1 Inputs for NTC probes NTC (10K Ω 1% at 25°C) / PTC			
	OUTPUTS			
COMPRESSOR RELAY (DO1)	N.O. 16(6)A / 250 VAC	N.O. 16(6)A / 250 VAC	N.O. 16(6)A / 250 VAC	N.O. 16(6)A / 250 VAC

EXPERT NANO 3CE

The EXPERT NANO 3CF is 3 relays electronic thermoregulator designed to control refrigerated counters, display windows and static or ventilated refrigeration units with off-cycle or electrical defrosting. It is fitted with two analogue inputs for NTC/PTC temperature probes, one digital input, three relays for the compressor control, fans and defrosting function (the defrosting relay can be configured as light command) and buzzer. The regulator can be also configured for heat Application.

Available version for real time clock defrost.



APPLICATIONS

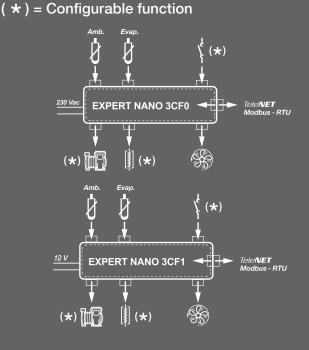
• Control of refrigerated counters, display windows and refrigeration units.

MAIN CHARACTERISTICS

- Can be configured for hot or cold applications.
- Defrosting can be configured for off-cycle, heating element or cycle inversion and frequency and duration can be set. End-of-defrosting can be based on time or temperature.
- Clock for programmed defrost (RTC) (on some models).
- Relay for controlling the compressor, evaporator fans and defrosting elements (defrost output can be configured like light output).
- Key operated manual START/STOP defrosting.
- Key operated ON/OFF.
- Cold room light ON/OFF switch with key or by means of door switch (if defrost output is configured like cold room light).
- Display/adjustment of temperature with decimal point.
- Internal buzzer for acoustic signals.
- Flat front surface for easy cleaning anc keys of ample dimension which can be customized with various colours (on request).
- High brightness display with increased icons and figures.
- PEGO programming philosophy guaranteeing immediate start-up.

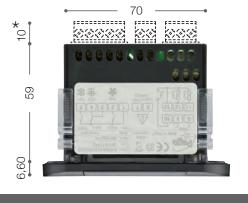
- IP65 front protection. Two-fold fastening options: clips / screws.
- RS485 serial connection with Modbus-RTU or Telenet protocol.
- Voltage, relay capacity and terminal type depending on model.
- External transformer for model 3CF11 (optional).

CONNECTION DIAGRAMS



THERMOSTATS EXPERT NANO SERIES





93

(*) Only for EXPERT NANO 3CF02

TECHNICAL CHARACTERISTICS	EXPERT NANO 3CK01	EXPERT NANO 3CF01	EXPERT NANO 3CF02	EXPERT NANO 3CF11
DIMENSIONS		93 X 37 ı	mm depth 59 mm	
DRILL HOLE TEMPLATE		71 X 29 mm (+0,2/-0,1 mm)		
INSTALLATION	In f	front of board by means of	rear fastening clips or two f	ront screws
CASING	Plastic P	C+ABS UL94 V-0 body, PC	C transparent front, Key par	el PC or PC+ABS
INSULATION TYPE			Class II	
FRONT PROTECTION RATING		IP65 with fr	ont board installation	
POWER SUPPLY	2	230 VAC~ +10/-15% 50/60H	łz	12VAC~ +10/-15% 50/60HZ 12VDC +10/-15% class 2
ABSORBED POWER		;	3 VA max	
OPERATING TEMPERATURE		- 5÷55°C - humidity <	90% Rel. Hum. Not conder	nsing
STORAGE TEMPERATURE		-20÷70°C - humidity <	90% Rel. Hum. Not conde	nsing
UNSUITABLE OPERATING ENVIRONMENTS	Environments with strong vibrations or impacts; aggressive, polluted or corrosive atmospheres, exposure to direct solar radiation, explosive atmospheres or flammable gas.			
DISPLAY	3-Digit with sign, decimal point and LED status indicators			
RESOLUTION			0,1 °C.	
PROBE PRECISION (electronic)	± 0,5 °C			
READING RANGE	- 45÷99 ℃			
CONNECTIONS	Screw fixed clamps	Screw fixed clamps	Screw removable clamps	Screw fixed clamps
SOFTWARE CLASS	A / Parameters saved on non-volatile memory (EEPROM)			
		INP	UTS	
ANALOGUE	2 inputs for NTC probes (10KΩ 1% a 25°C)	2 inpu	its for NTC probes (10K Ω 1	% a 25°C) / PTC
DIGITAL		1 input (fr	ee voltage contact)	
	OUTPUTS			
COMPRESSOR RELAY (DO1)	(DO1) N.O. 16(6)A / 250V~ (HP2 ON REQUEST)			
HEATING ELEMENTS RELAY (DO2)	(DO2) N.O. 8(3)A N.C. 6(3)A / 250V~			
FAN RELAY (DO3)	(DO3) N.O. 8(3)A / 250V~			
BUZZER	PRESENT			
SUPERVISION SYSTEM	TELENET / MODBUS-RTU			
	OPTIONS			
CLOCK (RTC)	Present	NO	NO	NO

EXPERT NANO ACK

EXPERT NANO 4CK

The EXPERT NANO 4CK is a 4 relays electronic thermoregulator designed to control refrigerated counters, display windows and static or ventilated refrigeration units with off-cycle or electrical defrosting in real time (RTC). It is fitted with three analogue inputs for NTC temperature probes, one of which is configurable as a digital input, an additional digital input, four relays for the compressor control, fans, defrosting function and alarm (the defrosting relay can be configured as light command and the alarm relay as light/AUX) and buzzer. As option the connection to an echo temperature repetition.



APPLICATIONS

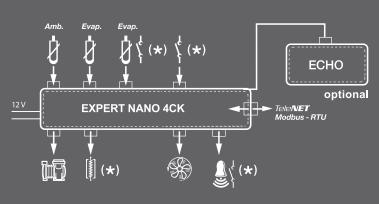
- Control of refrigerated counters, display windows and refrigeration units.
- Control of two evaporators with two temperature probes of end defrost.

MAIN CHARACTERISTICS

- Can be configured for hot or cold applications.
- Can be configured for managing day / night (automatic modification of the setpoint for energy saving) activated by time mode (real time clock) or by means of the digital input.
- Can be configured to manage two evaporators with dual temperature sensor for defrost termination.
- Defrosting can be configured for off-cycle, heating element or cycle inversion and frequency and durationcan be set. End-of-defrosting can be based on time or temperature.


CONNECTION DIAGRAM

$(\star) = Configurable function$



- Clock for programmed defrost (RTC).
- Relay for controlling the compressor, evaporator fans, defrosting resistance and alarm (defrost and alarm outputs can be configured like light output).
- Key operated manual START/STOP defrosting.
- Key operated ON/OFF.
- Cold room light ON/OFF switch with key or by means of door switch (if one output is configured like cold room light).
- Display/adjustment of temperature with decimal point.
- Internal buzzer for acoustic signals.
- Flat front surface for easy cleaning anc keys of ample dimension which can be customized with various colours (on request).
- High brightness display with increased icons and figures.
- PEGO programming philosophy guaranteeing immediate start-up.
- IP65 front protection. Two-fold fastening options: clips / screws.
- Extractable terminals.
- RS485 serial connection with Modbus-RTU or Telenet protocol.
- External transformer (optional).
- Temperature repeater (optional).

THERMOSTATS EXPERT NANO SERIES



Ť
37

TECHNICAL CHARACTERISTICS	EXPERT NANO 4CK13
DIMENSIONS	93 X 37 mm depth 59 mm
DRILL HOLE TEMPLATE	71 X 29 mm (+0,2/-0,1 mm)
INSTALLATION	In front of board by means of rear fastening clips or two front screws
CASING	Plastic PC+ABS UL94 V-0 body, PC transparent front, Key panel PC or PC+ABS
INSULATION TYPE	Class II
FRONT PROTECTION RATING	IP65 with front board installation
POWER SUPPLY	12VAC +10/-15% 50/60HZ 12VDC +10/-15% class 2
ASSORBED POWER	3 VA max
OPERATING TEMPERATURE	- 5÷55°C - humidity < 90% Rel. Hum. not condensing
STORAGE TEMPERATURE	- 20÷70°C humidity < 90% Rel. Hum. not condensing
UNSUITABLE OPERATING ENVIRONMENTS	Environments with strong vibrations or impacts; aggressive, polluted or corrosive atmospheres, exposure to direct solar radiation, explosive atmospheres or flammable gas.
DISPLAY	3-Digit with sign, decimal point and LED status indicators
RESOLUTION	0,1 °C.
PROBE PRECISION (electronic)	± 0,5 °C
READING RANGE	- 45÷99 °C
CONNECTIONS	Screw removable clamps
SOFTWARE CLASS	A / Parameters saved on non-volatile memory (EEPROM)
CLOCK (RTC)	PRESENT
	INPUTS
ANALOGUE	2 inputs for NTC probes (10K Ω 1% a 25°C)
DIGITAL	1 input (the voltagecontact)
CONFIGURABLE	1 input for NTC probes (10K Ω 1% at 25°C) or digital input (free voltage contact)
	OUTPUTS
COMPRESSOR RELAY (DO1)	(DO1) N.O. 16(6)A / 250V~
HEATING ELEMENTS RELAY (DO2)	(DO2) N.O. 8(3)A N.C. 6(3)A / 250V~
FAN RELAY (DO3)	(DO3) N.O. 8(3)A / 250V~
ALARM/AUX RELAY	(DO4) N.O. 8(3)A / 250V~
BUZZER	PRESENT
SUPERVISION SYSTEM	TELENET / MODBUS-RTU

EXPERT NANO 2ZN

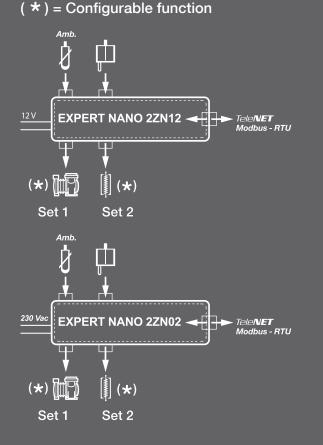
The Expert NANO 2ZN is an electronic thermoregulator with two relays for hot/cold or humidifies/dehumidifies in neutral zone. It can be used also for a double setpoint with two separated outputs. It has one analogue input for NTC temperature probe, one analog input for humidity probe, two relays with separate contacts and RS485 output for monitoring system (TeleNet or Modbus-RTU). Buzzer is included and the power supply depending on model.

Stand-by Pego Expert nano

APPLICATIONS

• Management of climatic storage rooms.

CONNECTION DIAGRAM



- Configurable for hot/cold call or humidifies/ dehumidifies call in neutral zone or as double setpoint with distinct outputs.
- Key operated ON/OFF.
- Display/adjustment of temperature with decimal point.
- Flat front surface for easy cleaning anc keys of ample dimension which can be customized with various colours (on request).
- Internal buzzer for acoustic signals.
- High brightness display with increased icons and figures.
- PEGO programming philosophy guaranteeing immediate start-up.
- RS485 serial connection with Modbus-RTU or Telenet protocol.
- IP65 front protection. Two-fold fastening options: clips / screws.

THERMOSTATS EXPERT NANO SERIES

- 37 -

- 28,30 -



TECHNICAL CHARACTERISTICS	EXPERT NANO 2ZN12	EXPERT NANO 2ZN02	
DIMENSIONS	93 X 37 mm depth 59 mm		
DRILL HOLE TEMPLATE	71 X 29 mm (+0,2/-0,1 mm)		
INSTALLATION	In front of board by means of rear fastening	clips or two front screws	
CASING	Plastic PC+ABS UL94 V-0 body, PC transparent f	ront, Key panel PC or PC+ABS	
INSULATION TYPE	Class II		
FRONT PROTECTION RATING	IP65 with front board inst	allation	
POWER SUPPLY	12VAC~ +10/-15% 50/60Hz 12VDC +10/-15% class 2	230 V~ +10/-15% 50/60Hz	
ASSORBED POWER	3 VA max		
OPERATING TEMPERATURE	- 5÷55°C - humidity < 90% Rel. Hun	n. not condensing	
STORAGE TEMPERATURE	- 20÷70°C humidity < 90% Rel. Hum	n. not condensing	
UNSUITABLE OPERATING ENVIRONMENTS	Environments with strong vibrations or impacts; aggressive, polluted or corrosive atmospheres, expo- sure to direct solar radiation, explosive atmospheres or flammable gas.		
DISPLAY	3-Digit with sign, decimal point and LED status indicators		
RESOLUTION	0,1 °C		
PROBE PRECISION (electronic)	± 0,5 °C		
READING RANGE	- 45÷99 °C		
CONNECTIONS	Screw fixed clamps	Screw fixed clamps	
SOFTWARE CLASS	A / Parameters saved on non-volatile memory (EEPROM)		
	INPUTS		
ANALOGUE	1 input for NTC probes (10KΩ 1% a 25°C) 1 input for humidity probe (4-20mA/0-100% Rh)		
	OUTPUTS		
COLD RELAY	(DO1) N.O. 16(6)A / 250V~		
HEATERS RELAY	(DO2) N.O. 8(3)A / 250V-		
BUZZER	PRESENT		
SUPERVISION SYSTEM	TELENET / MODBUS-RTU		

EXPERIENCE

The experience reached manufacturing every type of electrical panels in refrigeration field is our best reference.



ECP200 EXPERT

Control panel for cold rooms with single-phase compressor up to 2 HP, specially designed to provide safety, protection, control and easy-installation – all in one unit.

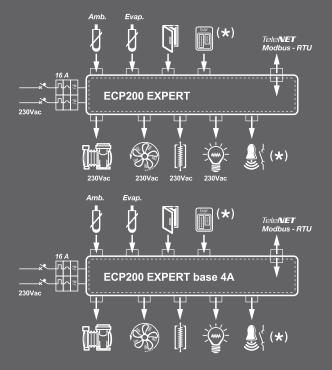
It allows a complete control of all the components on a refrigeration system.



APPLICATIONS

- Complete control of single-phase static or ventilated refrigeration systems up to 2 HP, with off-cycle or electrical defrosting and direct or pump-down compressor stop.
- Control of evaporating unit only with freon solenoid or remote motor condenser enabling.

CONNECTION DIAGRAMS (*) = Configurable function



- Direct control of compressor, defrosting heaters, evaporator fans and room light with live outputs directly connectable to the various devices or free voltage contacts for control of condensing unit with its own electrical panel.
- Built-in differential magnetothermic breaker for protection and cut-off of refrigeration unit.
- Innovative, stylish design. Transparent cover for access to magnetothermic breaker, all with IP 65 protection rating.
- Auxiliary relay with parameter-configured activation (alarm, temperature set-point, direct control via frontal pushbutton, door heater elements, remote motor condenser unit enabling, freon solenoid control enabling where compressor pump-down operation is applied).
- RS485 for connection to TeleNET industrial supervision network or Modbus-RTU standard protocol.
- Easy installation and opening thanks to new hinged cover.

SINGLE-PHASE SYSTEMS EXPERT SERIES





TECHNICAL CHARACTERISTICS	ECP 200 EXPERT	ECP 200 EXPERT BASE 4A	
DIMENSIONS	262 x 168 x 97 mm	262 x 168 x 97 mm	
WEIGHT	0,6 Kg	0,6 Kg	
	POWER SUPPLY		
VOLTAGE	230 V AC ± 10% 50/60 HZ	230 V AC ± 10% 50/60 HZ	
MAX ABSORBED POWER (ELECTRONIC CONTROL)	~ 7 VA	~ 7 VA	
	AMBIENT CONDITIONS		
WORKING TEMPERATURE	-5 ÷ +50°C	-5 ÷ +50°C	
STORAGE TEMPERATURE	-30 ÷ +70°C	-30 ÷ +70°C	
RELATIVE HUMIDITY	< 90% Rh	< 90% Rh	
	GENERAL CHARACTERISTICS		
CONNECTABLE SENSOR TYPES	NTC 10 kΩ	NTC 10 kΩ	
RESOLUTION	0,1 °C	0,1 °C	
PROBE READ PRECISION	± 0,5 °C	± 0,5 °C	
READ RANGE	-45 ÷ +45 °C	-45 ÷ +45 °C	
	OUTPUT CHARACTERISTICS		
COMPRESSOR	1500 W (2HP)	1500 W (2HP) FREE VOLTAGE CONTACT	
DEFROST	3000 W (AC1)	3000 W (AC1) FREE VOLTAGE CONTACT	
FANS	500 W (AC3)	500 W (AC3) FREE VOLTAGE CONTACT	
ROOM LIGHT	800 W (AC1)	800 W (AC1) FREE VOLTAGE CONTACT	
CONFIGURABLE ALARM CONTACT / AUX (VOLTAGE-FREE CONTACT)	PRESENT	PRESENT	
SUPERVISION SYSTEM	TELENET / MODBUS-RTU	TELENET / MODBUS-RTU	
GENERAL ELECTRIC PROTECTION			
BIPOLAR DIFFERENTIAL MAGNETOTHERMIC CIRCUIT BREAKER	16A Id = 300 mA Switching power 4,5 kA Id = 30 mA (on request)	16A ld = 300 mA Switching power 4,5 kA Id = 30 mA (on request)	
INSULATION AND MECHANICAL CHARACTERISTICS			
BOX PROTECTION RATING	IP 65	IP 65	
BOX MATERIAL	SELF-EXTINGUISHING ABS	SELF-EXTINGUISHING ABS	
INSULATION TYPE	Class II	Class II	

ECP200 EXPERT D7.5

Control panel for cold rooms with single-phase compressor up to 2 HP and single-phase or three-phase electrical defrosting up to 7500W, specially designed to provide safety, protection, control and easy-installation – all in one unit. It allows a complete control of all the components on a refrigeration system or the control of units only.

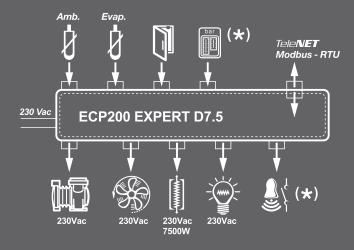


APPLICATIONS

- Complete control of single-phase static or ventilated refrigeration systems up to 2 HP, with off-cycle or electrical defrosting up to 7500W and direct or pump-down compressor stop.
- Management of single-phase evaporating unit alone with electric defrosting up to 7,500W and with Freon solenoid consent or remote motor condensation unit consent.

CONNECTION DIAGRAMS

 $(\star) = Configurable function$



- Direct control of compressor, defrosting heaters, evaporator fans and room light with live outputs directly connectable to the various devices or free voltage contacts for control of condensing unit with its own electrical panel.
- Innovative, stylish design. Transparent cover for access to magnetothermic breaker, all with IP 65 protection rating.
- Auxiliary relay with parameter-configured activation (alarm, temperature set-point, direct control via frontal pushbutton, door heater elements, remote motor condenser unit enabling, freon solenoid control enabling where compressor pump-down operation is applied).
- RS485 for connection to TeleNET industrial supervision network or Modbus-RTU standard protocol.
- Easy installation and opening thanks to new hinged cove.
- Electrical defrosting up to 7500W.
- Possibility of using defrosting contactor control fans or light.

SINGLE-PHASE SYSTEMS EXPERT SERIES





TECHNICAL CHARACTERISTICS	ECP 200 EXPERT D7.5	
DIMENSIONS	262 x 168 x 97 mm	
WEIGHT	0,6 Kg	
POWER SUF	PPLY	
VOLTAGE	230 V AC ± 10% 50/60 HZ 400 V AC 3/N ±10% 50/60 Hz	
MAX ABSORBED POWER (ELECTRONIC CONTROL)	~ 7 VA	
AMBIENT CONI	DITIONS	
WORKING TEMPERATURE	-5 ÷ +50°C	
STORAGE TEMPERATURE	-10 ÷ +70°C	
RELATIVE HUMIDITY	< 90% Rh	
GENERAL CHARAC	TERISTICS	
CONNECTABLE SENSOR TYPES	NTC 10 KΩ	
RESOLUTION	0,1 °C	
PROBE READ PRECISION	± 0,5 °C	
READ RANGE	-45 ÷ +45 °C	
OUTPUT CHARACTERISTICS		
COMPRESSOR	1500 W (2HP)	
DEFROST	7500 W (2500 W x 3) (X)	
FANS	500 W (AC3) (* *)	
ROOM LIGHT	800 W (AC1) (* *)	
CONFIGURABLE ALARM CONTACT / AUX (VOLTAGE-FREE CONTACT)	PRESENT	
SUPERVISION SYSTEM	TELENET / MODBUS-RTU	
INSULATION AND MECHANIC	AL CHARACTERISTICS	
BOX PROTECTION RATING	IP 65	
BOX MATERIAL	SELF-EXTINGUISHING ABS	
INSULATION TYPE	CLASS II	

(*) = 3000 W if the contactor is used for other functions.
 (**) = For this output the defrosting contactor can be used to increase power.

ECP200 EXPERT 2EV

ECP 200 EXPERT 2EV control panel increases the range 200 EXPERT with a controller for cold rooms with single-phase compressor up to 2 HP and **two evaporators**, specially designed to provide safety, protection, control and ease-of-installation – all in one unit. It allows a complete control of all the components on a refrigeration system with new features added.



APPLICATIONS

- Complete control of single-phase static or ventilated refrigeration systems up to 2 HP, with off-cycle or electrical defrosting and direct or pump-down compressor stop.
- Control of two evaporators with two temperature probes of end defrost.
- Control of evaporating unit (single or double evaporator) only with freon solenoid consensus or remote motor condenser consensus.

- Defrost with real time clock.
- Indipendent and separated functions for alarm relay, condensing unit enable and TeleNET monitoring system.
- HACCP function with memory of the last alarm and number of alarm counter.
- Direct control of compressor, defrosting heaters, evaporator fans and room light with free-voltage outputs.
- Built-in differential magnetothermic breaker for protection and cut-off of refrigeration unit.

- Innovative, stylish design. Transparent cover for access to magnetothermic breaker, all with IP 65 protection rating.
- Auxiliary relay with parameter-configured activation (alarm, temperature set-point, direct control via frontal pushbutton, thermostat-holder demisting element, remote motor condenser unit consensus, freon solenoid control consensus where compressor pump-down operation is applied).
- Dedicated enabling of condensing unit in single evaporator configuration.
- RS485 for connection to TeleNET industrial supervision network or Modbus-RTU standard protocol.
- Simple wiring.
- Easy installation and opening thanks to new hinged cover.
- Simple, flexible programming gives extreme versatility of use.
- Compressor can be run in pump-down stop mode.
- Installation times and costs reduced thanks to incorporation of control and protection in a single room-dedicated unit.

SINGLE-PHASE SYSTEMS EXPERT SERIES

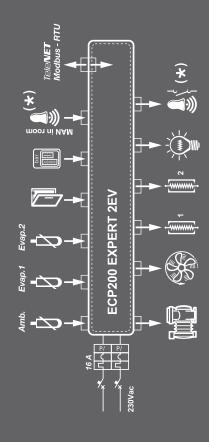






TECHNICAL CARACTERISTICS	ECP 200 EXPERT 2EV	
BOX DIMENSIONS	262 x 168 x 97 mm	
WEIGHT	2 Kg	
PROTECTION RATING	IP65	
POWER SUPPLY	230VAC ±10% 50/60HZ	
LOAD TYPE	SINGLE PHASE	
WORKING TEMPERATURE	- 5 ÷ + 50 °C	
STORAGE TEMPERATURE	- 10 ÷ + 70 °C	
RELATIVE AMBIENT TEMPERATURE	< 90% RH	
MAIN SWITCH - GENERAL PROTECTION	2 POLES DIFFERENTIAL MAGNETOTHERMIC 16A	
CONTROL	PEGO	
DEFROSTING	ELECTRICAL	
COMPONENT STATUS INDICATORS	LED + DISPLAY	
ALARM SIGNALS	LED + BUZZER	
REAL TIME CLOCK DEFROST	PRESENT (RTC)	
INPUTS		
AMBIENT PROBE	NTC 10K 1%	
EVAPORATOR PROBE 1	NTC 10K 1%	
EVAPORATOR PROBE 2	NTC 10K 1%	
DOOR SWITCH	PRESENT	
HIGH/LOW PRESSURE SWITCH	PRESENT	
MAN IN COLD ROOM ALARM	PRESENT	
COMPRESSOR WORK MODE SELECTION	PUMP-DOWN / THERMOSTAT	
OUTPU1	rs	
COMPRESSOR	1500W (AC3)	
EVAPORATOR FANS	500W (AC3)	
DEFROSTING HEATERS 1	1500W (AC1)	
DEFROSTING HEATERS 2	1500W (AC1)	
ROOM LIGHT	800W (AC1) RESISTIVE LOAD	
SOLENOID VALVE	PRESENT	
AUXILIARY RELAY OR ALARM	100 W	
SUPERVISION SYSTEM	TELENET / MODBUS-RTU	

CONNECTION DIAGRAM (*) = Configurable function



ECP200 EXPERT PULSE

Electrical panel for **cold room control with differential magnetothermic circuit breaker** and with integrated **command of pulse electronic expansion valve 230Vac On/Off** and single-phase compressor up to 2HP. This panel can be used also only for the control of the evaporating unit.



APPLICATIONS

- Complete control of single-phase static or ventilated refrigeration systems up to 2 HP, with off-cycle or electrical defrosting and direct or pump-down compressor stop.
- Thought for systems with evaporator managed by ON/OFF electronic expansion valve at 230 Vac.
- Utility for managing the single-phase evaporating unit with electronic expansion valve only ON/OFF at 230 Vac.

- Defrost with real time clock.
- Indipendent and separated functions for alarm relay and TeleNET or Modbus-RTU standard protocol.
- Control of electronic expansion valve ON/OFF with 230 VAC coil.
- The integration of the valve control permits its programming and a simplified management with the same display, enabling an immediate start-up of the system.

- Direct control of compressor, defrosting heaters, evaporator fans and room light with free-voltage outputs.
- Built-in differential magnetothermic breaker for protection and cut-off of refrigeration unit.
- Innovative, stylish design. Transparent cover for access to magnetothermic breaker, all with IP 65 protection rating.
- Auxiliary relay with parameter-configured activation (alarm, temperature set-point, direct control via frontal pushbutton, thermostat-holder demisting element).
- RS485 for connection to TeleNET industrial supervision network or Modbus-RTU standard protocol.
- Easy installation and opening thanks to new hinged cover.
- Simple, flexible programming gives extreme versatility of use.
- Compressor can be run in pump-down stop mode.
- Installation times and costs reduced thanks to incorporation of control and protection in a single room-dedicated unit.

SINGLE-PHASE SYSTEMS EXPERT SERIES


22 | 23





TECHNICAL CARACTERISTICS	ECP 200 EXPERT PULSE
BOX DIMENSIONS	262 x 168 x 97 mm
WEIGHT	2 Kg
PROTECTION RATING	IP65
POWER SUPPLY	230VAC ±10% 50/60HZ
LOAD TYPE	SINGLE PHASE
WORKING TEMPERATURE	- 5 ÷ + 50 °C
STORAGE TEMPERATURE	- 10 ÷ + 70 °C
RELATIVE AMBIENT TEMPERATURE	< 90% RH
MAIN SWITCH - GENERAL PROTECTION	2 POLES DIFFERENTIAL MAGNETOTHERMIC 16A
CONTROL	PEGO
DEFROSTING	ELECTRICAL
COMPONENT STATUS INDICATORS	LED + DISPLAY
ALARM SIGNALS	LED + BUZZER
DEFROST	PRESENT (RTC)
INPUTS	
AMBIENT PROBE	NTC 10K 1%
EVAPORATOR PROBE	NTC 10K 1%
SUCTION PROBE	NTC 10K 1%
EVAPORATION PRESSURE PROBE	4-20mA / 0-5V RATIO
DOOR SWITCH	PRESENT
HIGH/LOW PRESSURE SWITCH	PRESENT
MAN IN COLD ROOM ALARM	PRESENT
COMPRESSOR WORK MODE SELECTION	PUMP-DOWN / THERMOSTAT
OU	TPUTS
COMPRESSOR	1500W (AC3) FREE VOLTAGE CONTACT
EVAPORATOR FANS	500W (AC3) FREE VOLTAGE CONTACT
DEFROSTING HEATERS	3000W (AC1) FREE VOLTAGE CONTACT
ELECTRONIC VALVE	PULSE 230 VAC
ROOM LIGHT	800W (AC1) FREE VOLTAGE CONTACT
AUXILIARY RELAY OR ALARM	100 W FREE VOLTAGE CONTACT
SUPERVISION SYSTEM	TELENET / MODBUS-RTU

CONNECTION DIAGRAM (*) = Configurable function



ECP300 EXPERT VD 4 | ECP300 Expert VD 7

A line of power and control panels for refrigeration systems with three-phase compressor up to 7,5 HP, for the complete management of cold room.

Magnetothermic protection and motor circuit breaker for the compressor accessible from the front panel linked to an innovative form makes it a perfect and functional choice.

Available version with PULSE electronic valve integrated control.



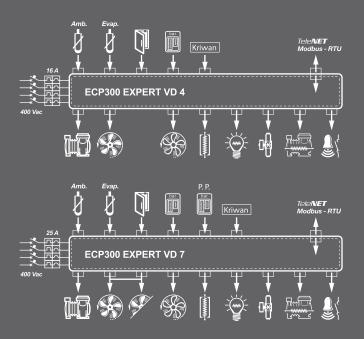
APPLICATIONS

• Control of three-phase refrigeration plant up to 7.5 HP, static or ventilated, with off-cycle or electrical defrosting.

OPTIONS

• Hot-gas defrost control.

CONNECTION DIAGRAMS



- Direct control of the compressor, condenser fans, compressor oil heater, defrosting heaters, evaporator fans, solenoid valve, room light and all standard-compliant electrical safeguards.
- General magnetothermic circuit breaker accessible from the front panel, which cuts the general power supply.
- Adjustable motor circuit breaker for compressor protection accessible from the front panel.
- Easy wiring on the internal terminal block.
- Selection of functioning mode for the compressor (pump-down / thermostat).
- Auxiliary relay with activation configurable by parameter.
- Transparent cover for access to magnetothermic circuit breaker, all with IP 65 protection rating.
- Electronic control with wide LED display and easy to use buttons.
- Signaling with LED icons of the plant status.
- RS485 for connection to TeleNET industrial supervision network or Modbus-RTU standard protocol.

THREE-PHASE SYSTEMS EXPERT SERIES

300

-





•---- 135 ----•

TECHNICAL CHARACTERISTICS	ECP300 EXPERT VD 4	ECP300 EXPERT VD 7
BOX DIMENSIONS	400 X 300 X 135 mm	400 X 300 X 135 mm
WEIGHT	9 Kg	10 Kg
PROTECTION RATING	IP 65	IP 65
POWER SUPPLY	400 V AC ±10% 50/60 Hz	400 V AC ±10% 50/60 Hz
LOAD TYPE	THREE-PHASE	THREE-PHASE
WORKING TEMPERATURE	-5 ÷ +40°C	-5 ÷ +40°C
STORAGE TEMPERATURE	-25 ÷ +55°C	-25 ÷ +55°C
RELATIVE AMBIENT HUMIDITY	30% - 90% Rh W/OUT CONDENSATE	30% - 90% Rh W/OUT CONDENSATE
RANGE OF READING	-45 ÷ +45°C	-45 ÷ +45°C
MAIN SWITCH / GENERAL PROTECTION	4 POLES MAGNETOTHERMIC 16A	4 POLES MAGNETOTHERMIC 25A
COMPRESSOR PROTECTION	MOTOR CIRCUIT BREAKER	MOTOR CIRCUIT BREAKER
CONTROL	PEGO	PEGO
DEFROSTING	ELECTRICAL	ELECTRICAL
STATUS INDICATORS	LED + DISPLAY	LED + DISPLAY
ALARM SIGNALS	LED + BUZZER	LED + BUZZER
	INPUTS	
AMBIENT PROBE	NTC 10K Ω	NTC 10K Ω
EVAPORATOR PROBE	NTC 10K Ω	NTC 10K Ω
DOOR SWITCH	PRESENT	PRESENT
HIGH/LOW PRESSURE SWITCH	PRESENT	PRESENT
KRIWAN [®] CONNECTION	PRESENT	PRESENT
COMPRESSOR FUNCTIONING MODE SELECTION	PUMP-DOWN / THERMOSTAT	PUMP-DOWN / THERMOSTAT
	OUTPUTS	
COMPRESSOR	370 W ÷ 3000 W (0,5 ÷ 4 HP)	3000 W ÷ 5500 W (4 ÷ 7,5 HP)
CONDENSER FANS OUTPUT 1	800 W (1PH)	800 W (1PH) (1PH)
CONDENSER FANS OUTPUT 2 (SEPARATED)		TOTAL (1PH)
EVAPORATOR FANS	500 W (1PH)	2000 W (1PH / 3PH)
DEFROSTING HEATERS	6000 W (AC1) EQ. RESISTIVE LOAD	9000 W (AC1) EQ. RESISTIVE LOAD
ROOM LIGHT	800 W (AC1) RESISTIVE LOAD	800 W (AC1) RESISTIVE LOAD
SOLENOID VALVE	PRESENT	PRESENT
COMPRESSOR OIL HEATER	PRESENT	PRESENT
ALARM RELAY	PRESENT	PRESENT
SUPERVISION SYSTEM	TELENET / MODBUS-RTU	TELENET / MODBUS-RTU

-•

ECP300 EXPERT U VD ECP300 Expert U VD 6 | ECP300 Expert U VD 12

A line of power and control panels for refrigeration systems to control only the three-phase evaporating unit where units are served by a central refrigerator or remote condenser unit.

Magnetothermic and differential protection for room light accessible from the front panel linked to an innovative form makes it a perfect and functional choice.

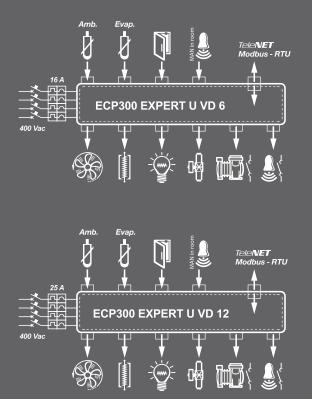
Available version with PULSE electronic valve integrated control.



APPLICATIONS

• Control of evaporating unit with electrical defrost up to 12 kW.

CONNECTION DIAGRAMS



- Enable for motor condenser unit, defrosting elements, evaporator fans, solenoid valve, room light and all standard-compliant electrical safeguards.
- Magnetothermic circuit breaker accessible from the front panel, which cuts the general power supply.
- Differential magnetothermic Id=30mA dedicated to room light accessibile from the front panel (see the table).
- Easy wiring on the internal terminal block.
- Auxiliary relay with activation configurable by parameter.
- Transparent cover for access to all the protections, all with IP 65 protection rating.
- Electronic control with wide LED display and easy to use buttons.
- Signaling with LED icons of the plant status.
- RS485 for connection to TeleNET industrial supervision network or Modbus-RTU standard protocol.

THREE-PHASE UNITS EXPERT SERIES







•---- 135 ----•

TECHNICAL CHARACTERISTICS	ECP300 EXPERT U VD 6	ECP300 EXPERT U VD 12
BOX DIMENSIONS	400 X 300 X 135 mm	400 X 300 X 135 mm
WEIGHT	9 Kg	10 Kg
PROTECTION RATING	IP 65	IP 65
POWER SUPPLY	400 V AC ±10% 50/60 Hz	400 V AC ±10% 50/60 Hz
LOAD TYPE	THREE-PHASE	THREE-PHASE
WORKING TEMPERATURE	-5 ÷ +40°C	-5 ÷ +40°C
STORAGE TEMPERATURE	-25 ÷ +55 °C	-25 ÷ +55 °C
RELATIVE AMBIENT HUMIDITY	30% - 90% Rh W/OUT CONDENSATE	30% - 90% Rh W/OUT CONDENSATE
RANGE OF READING	-45 ÷ +45°C	-45 ÷ +45°C
MAIN SWITCH / GENERAL PROTECTION	4 POLES MAGNETOTHERMIC 16A	4 POLES MAGNETOTHERMIC 25A
ROOM LIGHT PROTECTION	DIFFERENTIAL MAGNETOTHERMIC CIRCUIT BREAKER (OPTIONAL)	DIFFERENTIAL MAGNETOTHERMIC CIRCUIT BREAKER
CONTROL	PEGO	PEGO
DEFROSTING	ELECTRICAL	ELECTRICAL
STATUS INDICATORS	LED + DISPLAY	LED + DISPLAY
ALARM SIGNALS	LED + BUZZER	LED + BUZZER
	INPUTS	
AMBIENT PROBE	NTC 10K Ω	NTC 10K Ω
EVAPORATOR PROBE	NTC 10K Ω	NTC 10K Ω
DOOR SWITCH	PRESENT	PRESENT
MAN IN COLD-ROOM ALARM	AVAILABLE	AVAILABLE
	OUTPUTS	
EVAPORATOR FANS	550 W (1PH)	2000 W (1PH / 3PH)
DEFROSTING HEATERS	6000 W (AC1) EQ. RESISTIVE LOAD	12000 W (AC1) EQ. RESISTIVE LOAD
ROOM LIGHT	800 W (AC1) RESISTIVE LOAD	1200 W (AC1) RESISTIVE LOAD
SOLENOID VALVE	PRESENT	PRESENT
ENABLE CONDENSING UNIT	PRESENT	PRESENT
CONFIGURABLE ALARM RELAY	PRESENT	PRESENT
DOOR HEATER	PRESENT	PRESENT
SUPERVISION SYSTEM	TELENET / MODBUS-RTU	TELENET / MODBUS-RTU

PLUS200 EXPERT – DATALOGGER

PLUS200 Expert | PLUS200 Expert CR

Control board for complete control of cold rooms with single-phase compressor up to 2 HP and Datalogger function.

A large backlit LCD allows for simultaneous display of ambient temperature, evaporator temperature, calendar and all other refrigeration system information. The temperature recorder is independent from the controller used to manage the refrigeration system and can record (for up to 1 year) ambient temperature and relative alarms through an electronic circuit equipped with autonomous power and temperature sensor (as per EN 12830). The recorder can be removed or replaced without any interruption to normal cold room operation. Moreover, defrosts can be carried out in real time clock mode and it is possible to connect up to the TeleNET supervision system.



APPLICATIONS

- Complete control of single-phase static or ventilated systems up to 2 HP, off-cycle or electrical defrost, direct or pump-down mode compressor stop together with Datalogger function.
- Control of single-phase evaporating unit only with freon solenoid enabling or remote motor condenser enabling, together with Datalogger function.

OPTIONS

- SD (Secure Digital[™]) memory for transfer of temperature recordings onto Personal computer.
- CR version with free-voltage contacts to remotely control a power panel.

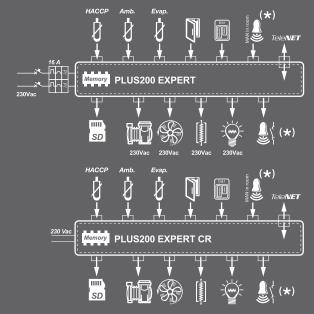
MAIN CHARACTERISTICS

- Direct control of compressor, defrost heaters, evaporator fans, room light with 230Vac contacts directly connectable to various devices.
- Control electronics with large backlit LCD and user-friendly keypad.
- Simultaneous display on LCD of ambient temperature, evaporator temperature, calendar and system status.
- Recording of ambient temperature and relative alarms (up to 1 year) with recorder independent from cold room system control.
- Secure Digital[™] slot built into controller for data downloads.
- Defrosts can be carried out in real time clock mode.
- RS485 for connection to TeleNET industrial supervision network.
- Safety and protection guaranteed and certified thanks to incorporated differential magnotothermic circuit breaker, which cuts the power supply.

- Easy installation and opening thanks to new hinged cover.
- Auxiliary relay with parameter-configurable activation.
- Registration probe with calibration certificate included.
- TeleNET SD software to download data on personal computer (provided free of charge with product).

CONNECTION DIAGRAM

 $(\star) = Configurable function$





TECHNICAL CHARACTERISTICS	PLUS200 EXPERT	PLUS200 EXPERT CR		
DIMENSIONS	262 X 168 X 97 mm	262 X 168 X 97 mm		
WEIGHT	1 Kg	1 Kg		
	POWER SUPPLY			
VOLTAGE	230 V AC ± 10% 50/60 HZ	230 V AC ± 10% 50/60 HZ		
MAX ABSORBED POWER (ELECTRONIC CONTROL)	~ 7 VA	~ 7 VA		
	AMBIENT CONDITIONS			
WORKING TEMPERATURE	0 - 50 °C	0 - 50 °C		
STORAGE TEMPERATURE	-20 ÷ +60°C	-20 ÷ +60°C		
RELATIVE HUMIDITY	< 90% Rh	< 90% Rh		
GENERAL CHARACTERISTICS				
CONNECTABLE SENSOR TYPES	NTC 10K Ω	NTC 10K Ω		
RESOLUTION	0,1 °C	0,1 °C		
RANGE OF READING	-45 ÷ +45 °C	-45 ÷ +45 °C		
	RECORDING CHARACTERISTICS			
MAXIMUM NUMBER OF READINGS WITHOUT OVERWRITE	1 YEAR (CYCLIC MEMORY)	1 YEAR (CYCLIC MEMORY)		
OUTPUT CHAF	ACTERISTICS - MAX APPLICABLE LOAD (230	V AC)		
COMPRESSOR	1500 W (AC3)	1500 W (2HP) FREE VOLTAGE CONTACT		
DEFROST	3000 W (AC1)	3000 W (AC1) FREE VOLTAGE CONTACT		
FANS	500 W (AC3)	500 W (AC3) FREE VOLTAGE CONTACT		
ROOM LIGHT	800 W (AC1)	800 W (AC1) FREE VOLTAGE CONTACT		
CONFIGURABLE ALARM CONTACT (VOLTAGE-FREE CONTACT)	PRESENT	PRESENT		
SUPERVISION SYSTEM	TELENET	TELENET		
GENERAL ELECTRIC PROTECTION				
BIPOLAR DIFFERENTIAL MAGNETOTHERMIC CIRCUIT BREAKER	16A ID = 300 MA SWITCHING POWER 4.5 KA ID = 30 MA (ON REQUEST)			
INSULATION AND MECHANICAL CHARACTERISTICS				
BOX PROTECTION RATING	IP 65	IP 65		
BOX MATERIAL	SELF-EXTINGUISHING ABS	SELF-EXTINGUISHING ABS		
TYPE OF INSULATION	CLASS II	CLASS II		
DESIGNATION				
STANDARD REFERENCE	EN 12830	EN 12830		
SUITABILITY	S (STORAGE)	S (STORAGE)		
LOCATION	A	A		
ACCURACY CLASS	1	1		

PLUS300 EXPERT VD DATALOGGER

PLUS300 Expert VD 4 | PLUS300 Expert VD 7

Control board for complete control of cold rooms with threephase compressor up to 7,5 HP and Datalogger function.

A large backlit LCD allows for simultaneous display of ambient temperature, evaporator temperature, calendar and all other refrigeration system information. The temperature recorder is independent from the controller used to manage the refrigeration system and can record (for up to 1 year) ambient temperature and relative alarms through an electronic circuit equipped with autonomous power and temperature sensor (as per EN 12830). The recorder can be removed or replaced without any interruption to normal cold room operation. Moreover, defrosts can be carried out in real time clock mode and it is possible to connect up to the TeleNET supervision system.

Magnetothermic protection and motor circuit breaker for the compressor accessible from the front panel linked to an innovative form makes it a perfect and functional choice.



APPLICATION

• Control of three-phase refrigeration plant up to 7.5 HP, static or ventilated, with off-cycle or electrical defrosting.

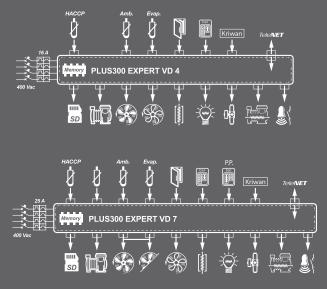
OPTIONS

- SD (Secure Digital[™])memory for transfer of temperature recordings onto Personal computer.
- RS version with thermostat door heater and discharge heater.

MAIN CHARACTERISTICS

• Direct control of the compressor, condenser fans, compressor oil heater, defrosting heaters, evaporator fans, solenoid valve, room light and all standard-compliant electrical safeguards.

CONNECTION DIAGRAMS



- General magnetothermic circuit breaker accessible from the front panel, which cuts the general power supply.
- Adjustable motor circuit breaker for compressor protection accessible from the front panel.
- Easy wiring on the internal terminal block.
- Selection of functioning mode for the compressor (pump-down / thermostat).
- Auxiliary relay with activation configurable by parameter.
- Transparent cover for access to magnetothermic circuit breaker, all with IP65 protection rating.
- Control electronics with large backlit LCD and user-friendly keypad.
- Simultaneous display on LCD of ambient temperature, evaporator temperature, calendar and system status.
- Recording of ambient temperature and relative alarms (up to 1 year) with recorder independent from cold room system control.
- Secure Digital[™] slot built into controller for data downloads.
- Defrosts can be carried out in real time clock mode.
- RS485 for connection to TeleNET industrial supervision network.
- TeleNET SD software to download data on personal computer (provided free of charge with product).

THREE-PHASE SYSTEMS EXPERT DATALOGGER SERIES

_____ 300 ____





TECHNICAL CHARACTERISTICS	PLUS300 EXPERT VD 4	PLUS300 EXPERT VD 7		
BOX DIMENSIONS	400 X 300 X 135 mm	400 X 300 X 135 mm		
WEIGHT	9 Kg	10 Kg		
PROTECTION RATING	IP 65	IP 65		
POWER SUPPLY	400 V AC ±10% 50/60 Hz	400 V AC ±10% 50/60 Hz		
LOAD TYPE	THREE-PHASE	THREE-PHASE		
WORKING TEMPERATURE	-5 ÷ +40°C	-5 ÷ +40°C		
STORAGE TEMPERATURE	-25 ÷ +55°C	-25 ÷ +55°C		
RELATIVE AMBIENT HUMIDITY	30% - 90% Rh W/OUT CONDENSATE	30% - 90% Rh W/OUT CONDENSATE		
MAIN SWITCH / GENERAL PROTECTION	4 POLES MAGNETOTHERMIC 16A	4 POLES MAGNETOTHERMIC 25A		
COMPRESSOR PROTECTION	MOTOR CIRCUIT BREAKER	MOTOR CIRCUIT BREAKER		
CONTROL	PEGO	PEGO		
DEFROSTING	ELECTRICAL	ELECTRICAL		
STATUS INDICATORS	DISPLAY LCD WITH BACKLIGHT	DISPLAY LCD WITH BACKLIGHT		
ALARM SIGNALS	DISPLAY LCD + BUZZER	DISPLAY LCD + BUZZER		
INPUTS				
AMBIENT PROBE	NTC 10K Ω	NTC 10K Ω		
EVAPORATOR PROBE	NTC 10K Ω	NTC 10K Ω		
DATALOGGER PROBE	NTC 10K Ω	NTC 10K Ω		
DOOR SWITCH	PRESENT	PRESENT		
HIGH/LOW PRESSURE SWITCH	PRESENT	PRESENT		
KRIWAN [®] CONNECTION	PRESENT	PRESENT		
COMPRESSOR FUNCTIONING MODE SELECTION	PUMP-DOWN / THERMOSTAT	PUMP-DOWN / THERMOSTAT		
	OUTPUTS			
COMPRESSOR	370W÷3000W (0,5-4HP)	3000 W ÷ 5500 W (4 ÷ 7,5 HP)		
CONDENSER FANS OUTPUT 1	800W (1PH)	800 W (1PH)		
CONDENSER FANS OUTPUT 2 (SEPARATED)		TOTAL (1PH)		
EVAPORATOR FANS	500W (1PH)	2000W (1PH / 3PH)		
DEFROSTING HEATERS	6000W (AC1) EQ. RESISTIVE LOAD	9000W (AC1) EQ. RESISTIVE LOAD		
ROOM LIGHT	800W (AC1) RESISTIVE LOAD	800W (AC1) RESISTIVE LOAD		
SOLENOID VALVE	PRESENT	PRESENT		
COMPRESSOR OIL HEATER	PRESENT	PRESENT		
ALARM RELAY	PRESENT	PRESENT		
SUPERVISION SYSTEM	TELENET	TELENET		
	DATALOGGER			
DATALOGGER	INDEPENDENT CIRCUIT	INDEPENDENT CIRCUIT		
MAX. NUMBER OF READINGS WITHOUT OVERWRITE	1 YEAR (CYCLIC MEMORY)	1 YEAR (CYCLIC MEMORY)		
DESIGNATION				
STANDARD REFERENCE	EN 12830	EN 12830		
SUITABILITY	S (STORAGE)	S (STORAGE)		
LOCATION	A	А		
ACCURACY CLASS	1	1		

PLUS 300 EXPERT U VD DATALOGGER

A line of power and control panels for refrigeration systems to control only the three-phase evaporating unit where units are served by a central refrigerator or remote condenser unit and Datalogger function.

A large backlit LCD allows for simultaneous display of ambient temperature, evaporator temperature, calendar and all other refrigeration system information. The temperature recorder is independent from the controller used to manage the refrigeration system and can record (for up to year) ambient temperature and relative alarms through an electronic circuit equipped with autonomous power and temperature sensor (as per EN 12830). The recorder can be removed or replaced without any interruption to normal cold room operation. Moreover, defrosts can be carried out in real time clock mode and it is possible to connect up to the TeleNeT supervision system.

Magnetothermic protection and motor circuit breaker for the compressor accessible from the front panel linked to an innovative form makes it a perfect and functional choice.



APPLICATIONS

• Control of evaporating unit with electrical defrost up to 12 kW.

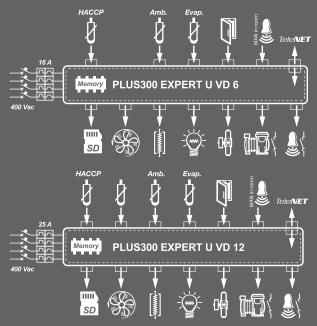
OPTIONS

- SD (Secure Digital[™]) memory for transfer of temperature recordings onto personal computer.
- RS version with thermostat door heater and discharge heater.

MAIN CHARACTERISTICS

• Enable for motor condenser unit, defrosting elements, evaporator fans, solenoid valve, room light and all standard-compliant electrical

CONNECTION DIAGRAMS



safeguards.

- Magnetothermic circuit breaker accessible from the front panel, which cuts the general power supply.
- Differential magnetothermic Id=30mA dedicated to room light accessibile from the front panel (see the table).
- Easy wiring on the internal terminal block.
- Auxiliary relay with activation configurable by parameter.
- Transparent cover for access to all the protections, all with IP 65 protection rating.
- Control electronics with large backlit LCD and user-friendly keypad.
- Simultaneous display on LCD of ambient temperature, evaporator temperature, calendar and system status.
- Recording of ambient temperature and relative alarms (up to 1 year) with recorder independent from cold room system control.
- Secure Digital[™] slot built into controller for data downloads.
- Defrosts can be carried out in real time clock mode.
- RS485 for connection to TeleNeT industrial supervision network.
- TeleNET SD software to download data on personal computer (provided free of charge with product).

THREE-PHASE UNITS EXPERT DATALOGGER SERIES





• 135 •

TECHNICAL CHARACTERISTICS	PLUS300 EXPERT U VD 6	PLUS300 EXPERT U VD 12	
BOX DIMENSIONS	400 X 300 X 135 mm	400 X 300 X 135 mm	
WEIGHT	9 Kg	10 Kg	
PROTECTION RATING	IP 65	IP 65	
POWER SUPPLY	400 V AC ±10% 50/60 Hz	400 V AC ±10% 50/60 Hz	
LOAD TYPE	THREE-PHASE	THREE-PHASE	
WORKING TEMPERATURE	-5 ÷ +40°C	-5 ÷ +40°C	
STORAGE TEMPERATURE	-25 ÷ +55 °C	-25 ÷ +55 °C	
RELATIVE AMBIENT HUMIDITY	30% - 90% Rh W/OUT CONDENSATE	30% - 90% Rh W/OUT CONDENSATE	
RANGE OF READING	-45 ÷ +45°C	-45 ÷ +45°C	
MAIN SWITCH / GENERAL PROTECTION	4 POLES MAGNETOTHERMIC 16A	4 POLES MAGNETOTHERMIC 25A	
ROOM LIGHT PROTECTION	DIFFERENTIAL MAGNETOTHERMIC CIRCUIT BREAKER (OPTIONAL)	DIFFERENTIAL MAGNETOTHERMIC CIRCUIT BREAKER	
CONTROL	PEGO	PEGO	
DEFROSTING	ELECTRICAL	ELECTRICAL	
STATUS INDICATORS	DISPLAY LCD WITH BACKLIGHT	DISPLAY LCD WITH BACKLIGHT	
ALARM SIGNALS	BUZZER + DISPLAY LCD	BUZZER + DISPLAY LCD	
	INPUTS		
AMBIENT PROBE	NTC 10K Ω	NTC 10K Ω	
EVAPORATOR PROBE	NTC 10K Ω	NTC 10K Ω	
DATALOGGER PROBE	NTC 10K Ω	NTC 10K Ω	
DOOR SWITCH	PRESENT	PRESENT	
MAN IN COLD-ROOM ALARM	AVAILABLE	AVAILABLE	
	OUTPUTS		
EVAPORATOR FANS	550 W (1PH)	2000 W (1PH / 3PH)	
DEFROSTING HEATERS	6000 W (AC1) EQ. RESISTIVE LOAD	12000 W (AC1) EQ. RESISTIVE LOAD	
ROOM LIGHT	800 W (AC1) RESISTIVE LOAD	1200 W (AC1) RESISTIVE LOAD	
SOLENOID VALVE	PRESENT	PRESENT	
ENABLE CONDENSING UNIT	PRESENT	PRESENT	
CONFIGURABLE ALARM RELAY	PRESENT	PRESENT	
DOOR HEATER	PRESENT	PRESENT	
SUPERVISION SYSTEM	TELENET	TELENET	
	DATALOGGER		
DATALOGGER	INDEPENDENT CIRCUIT	INDEPENDENT CIRCUIT	
MAX. NUMBER OF READINGS WITHOUT OVERWRITE	1 YEAR (CYCLIC MEMORY)	1 YEAR (CYCLIC MEMORY)	
DESIGNATION			
STANDARD REFERENCE	EN 12830	EN 12830	
SUITABILITY	S (STORAGE)	S (STORAGE)	
LOCATION	А	A	
ACCURACY CLASS		1	

PLUS200 EXPERT THR

Single-phase electrical panel with control of temperature and humidity for single-phase compressor up to 2HP and electrical heaters for hot.

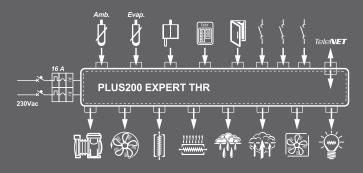
Differential magnetothermic circuit breaker protection accessible from the front panel added to an innovative form makes this panel a perfect and functional choice to provide safety, protection, control of temperature and humidity with specific seasoning functions. Programming up to five recipes, of seven phases each, settable and customizable. Included all the function of VISION THR controller.



APPLICATIONS

- Seasoning/drying rooms.
- Germination rooms with day/night phases.
- Storage rooms with or without humidity control.

CONNECTION DIAGRAMS



- Built-in circuit breaker protecting and isolating unit housed below transparent door with IP65 protection.
- Control electronics with large backlit LCD and userfriendly keypad.
- Time and date clock.
- Manual or automatic operation.
- Up to a maximum of 5 fully custom-made recipes.
- Automatic management of 7 phases for each recipe.
- Simple programming and selection of set recipes.
- Possibility of uniting more than one recipe to go beyond the limit of 7 phases.
- Possibility of excluding heat and humidity to manage storage room alone activating defrosting.
- Temperature with decimal point.
- Password for key locking.
- Day/night cycle for germination plants with double temperature set-point.
- Simple wiring.
- RS485 for connection to TeleNET industrial supervision network.





TECHNICAL CHARACTERISTICS	PLUS 200 EXPERT THR	
DIMENSIONS	262 x 168 x 97 mm	
WEIGHT	1 Kg	
PROTECTION RATING	IP65	
POWER SUPPLY	230Vac ±10% 50/60Hz	
LOAD TYPE	SINGLE-PHASE	
WORKING TEMPERATURE	- 5 ÷ + 50 °C	
STORAGE TEMPERATURE	- 10 ÷ + 70 °C	
RELATIVE AMBIENT HUMIDITY	30%-90% RH WITHOUT CONDENSATE	
READING RANGE	-45 ÷ +45 °C	
CONTROL	PEGO THR (INTEGRATED)	
STATUS INDICATORS	DISPLAY LCD WITH BACKLIGHT	
ALARM SIGNALS	DISPLAY + BUZZER	
GENERAL ELECTRIC PROTECTION		
BIPOLAR DIFFERENTIAL MAGNETOTHERMIC CIRCUIT BREAKER	16A ID=300MA SWITCHING POWER 4,5 KA	
INPUTS		
AMBIENT PROBE	NTC 10K Ω	
EVAPORATOR PROBE	NTC 10K Ω	
HUMIDITY PROBE	4 ÷ 20 MA (0 ÷ 100% RH)	
OVERLOAD PROTECTION	PRESENT	
DOOR SWITCH	PRESENT	
OUTPUTS		
COMPRESSOR	1500W (2 HP)	
EVAPORATOR FANS	500W	
DEFROSTING HEATERS	1500W	
HOT HEATERS	1500W	
ENABLE HUMIDIFIERS	500W	
ENABLE DEHUMIDIFIERS	500W	
AIR CHANGE	500W	
PAUSE	500W	
ROOM LIGHT	800W (AC1)	
ALARM RELAY	PRESENT	
SUPERVISION SYSTEM	TELENET	

PLUS300 EXPERT U THR

Three-phase electrical panel for temperature and humidity control for evaporating unit with electrical heaters for hot. To match with a compressor rack or a remote condensing unit. Magnetothermic circuit breaker protection accessible from the front panel added to an innovative form makes this panel a perfect and functional choice to provide safety, protection, control of temperature and humidity with specific seasoning functions.

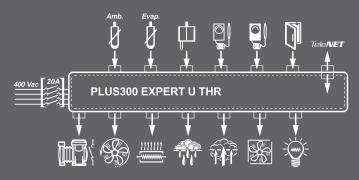
Programming up to five recipes, of seven phases each, settable and customizable. Included all the function of VISION THR controller.



APPLICATIONS

- Management of the evaporating unit alone for seasoning/drying rooms.
- Management of the evaporating unit alone for germination rooms with day/night phases.
- Management of the evaporating unit alone for storage rooms with or without humidity control.

CONNECTION DIAGRAMS



- Transparent cover for access to all the protections, all with IP65 protection rating.
- Magnetothermic circuit breaker accessible from the front panel, which cuts the general power supply.
- Backlit LCD display.
- Time and date clock.
- Manual or automatic operation.
- Up to a maximum of 5 fully custom-made recipes. Automatic management of 7 phases for each recipe (first dripping phase, last seasoning/storage). Simple programming and selection of set recipes. Possibility of uniting more than one recipe to go beyond the limit of 7 phases.
- Possibility of excluding heat and humidity to manage storage room alone activating defrosting.
- Temperature with decimal point.
- Password for key locking.
- Day/night cycle for germination plants with double temperature set-point.
- Dehumidifying programming with cold or hot call.
- RS485 for connection to TeleNET industrial supervision network.

SEASONING PLUS EXPERT SERIES

300

.





• 135 •

TECHNICAL CHARACTERISTICS	PLUS 300 EXPERT U THR
DIMENSIONS	400 x 300 x 135 mm
WEIGHT	6 Kg
PROTECTION RATING	IP65
POWER SUPPLY	400V ±10% 50/60Hz
LOAD TYPE	THREE-PHASE
WORKING TEMPERATURE	- 5 ÷ + 50 °C
STORAGE TEMPERATURE	- 10 ÷ + 70 °C
RELATIVE AMBIENT HUMIDITY	30%-90% RH WITHOUT CONDENSATE
RANGE OF READING	-45 ÷ +45 °C
CONTROL	PEGO THR (INTEGRATED)
STATUS INDICATORS	DISPLAY LCD WITH BACKLIGHT
MAIN SWITCH GENERAL PROTECTION	4 POLES MAGNETOTHERMIC 20A
INPU'	TS
AMBIENT PROBE	NTC 10K Ω
EVAPORATOR PROBE	NTC 10K Ω
HUMIDITY PROBE	4 ÷ 20 MA (0 ÷ 100% RH)
DOOR SWITCH	PRESENT
MIN. TEMPERATURE SENSOR	PRESENT
MAX TEMPERATURE SENSOR	PRESENT
OUTPL	JTS
ENABLE CONDENSING UNIT	PRESENT
EVAPORATOR FANS	800W (1 HP)
DEFROST	OFF CYCLE
HOT HEATERS	7500W (AC1)
ENABLE HUMIDIFIERS	PRESENT
ENABLE DEHUMIDIFIERS	PRESENT
AIR CHANGE	PRESENT
PAUSE	PRESENT
ROOM LIGHT	PRESENT
ALARM RELAY	PRESENT
SUPERVISION SYSTEM	TELENET

PLUS1000 THR

Three-phase electric panel with control of temperature and humidity plus seasoning functions.

Flexible programming also makes it suitable for simple storage purposes.

Programming up to five recipes, of seven phases each, settable and customizable.



APPLICATIONS

- Seasoning/drying rooms.
- Germination room with day/night phases.
- Storage rooms with or without humidity control.

AVAILABLE CONFIGURATIONS

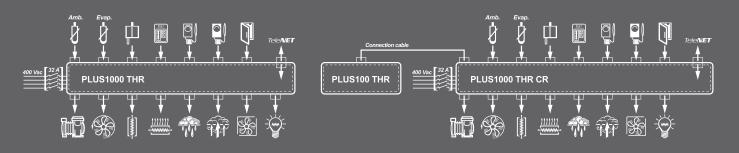
- **Plus1000 THR** power board with integrated electronics.
- Plus100 THR + Plus1000 THR CR with remote keyboard/display separate from power board (THR CR).

OPTIONS

- Plus1000 THR SE version with electric defrost.
- Plus1000 THR M single-phase version.
- Special boards available for dedicated applications.

PLUS THR ELECTRONIC CONTROLLER FUNCTIONS

- Backlit LCD display.
- Clock and calendar function.
- Manual or automatic work mode.
- Up to 5 recipes completely customazible. Automatic management of 7 phases for each recipe (dripping first phase, seasoning/ conservation last phase). Simple programming and selection of set recipes. Possibility of joining together more recipes for exceeding the 7 phases limit.
- Heat and humidity can be excluded so as to manage storage room only with activation of defrosts.
- Temperature to one decimal point.
- Keypad lock password.
- Day/night cycle for germination systems with double temperature set-point.
- Dehumidification programming with cold or heat call.



CONNECTION DIAGRAMS

THREE-PHASE SEASONING PLUS SERIES

38 | 39

PLUS1000 THR (CR)



_____ 350 __

-



← 160 **─**•

TECHNICAL CHARACTERISTICS	PLUS1000 THR	PLUS100 THR + PLUS1000 THR CR
DIMENSIONS	210 x 110 x 35 mm	350 x 450 x 160 mm
WEIGHT	6 Kg	5.5 Kg (+0.7 Kg KEYBOARD/DISPLAY)
PROTECTION RATING	IP 65	IP 65
STATUS INDICATORS	DISPLAY LCD WITH BACKLIGHT	DISPLAY LCD WITH BACKLIGHT
ALARM SIGNALS	DISPLAY LCD + BUZZER	DISPLAY LCD + BUZZER
CONTROL	PEGO THR (INTEGRATED)	PEGO THR (REMOTE)
POWER SUPPLY	400 V AC ±10% 50/60 Hz	OTHER CHARACTERISTICS SUCH AS PLUS1000
LOAD TYPE	THREE-PHASE	
WORKING TEMPERATURE	-5 ÷ +50°C	
STORAGE TEMPERATURE	-10 ÷ +70°C	
RELATIVE AMBIENT HUMIDITY	< 90% Rh	PLUS100 THR
RANGE OF READING	-45 ÷ +45 °C	
MAIN SWITCH	32 A	0.0 .0 .0 .0 .0 .0 .0
OVERLOAD PROTECTION	THERMAL RELAY	
GENERAL PROTECTION	FUSES	-26.0 - <u>52.0</u> @ (*) @
DEFROSTING	OFF-CYCLE (ELECTRICAL ON REQUEST)	NP
INPL	лтя	
AMBIENT PROBE	NTC 10 KΩ	
EVAPORATOR PROBE	NTC 10 KΩ	
HUMIDITY PROBE	4 ÷ 20 MA 0 ÷ 100% RH	
DOOR SWITCH	PRESENT	
HIGH/LOW PRESSURE SWITCH	PRESENT	PLUS1000 THR CR
MIN. TEMPERATURE SENSOR	PRESENT	
MAX. TEMPERATURE SENSOR	PRESENT	
OUTP	UTS	
COMPRESSOR	2200 W (0,5 ÷3 HP)	
EVAPORATOR FANS	800 W (1 PH)	
DEFROST	ON REQUEST	
HOT HEATERS	4000 W (AC1)	
ENABLE HUMIDIFIERS	PRESENT	
ENABLE DEHUMIDIFIERS	PRESENT	
AIR CHANGE	PRESENT	
PAUSE	PRESENT	
ROOM LIGHT	PRESENT	
ALARM RELAY	PRESENT	

PLUS100 THR

26.0

H.H.H.H.K

_____ 210 ____

3 4 0

-98 (X 180) -

•-35 -•

I

110

•

SLIM BASE KIT

The quickest, most economic cold room control solution.

Out-of-room unit complete with assembly kit for direct control of compressor up to 1 HP or to remote control of the power board.



APPLICATIONS

- Single-phase system with compressor up to 1 HP.
- Out-of-room unit for remote control of power board.

MAIN CHARACTERISTICS

- Self-extinguishing ABS keyboard/display with IP55 protection rating.
- Compact.
- Innovative design.
- Complete assembly kit.

SLIM BASE2 K

Suitable for single-phase systems with programmable off-cycle defrost.

Controls:

- Room light ON/OFF (door switch).
- System ON/OFF.
- Compressor enabling.
- Warning buzzer.

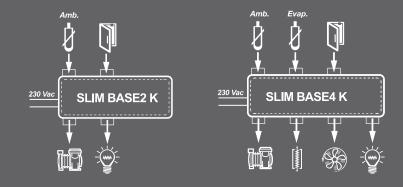
SLIM BASE4 K

Suitable for single-phase systems with programmable electrical defrost.

Controls:

- Room light ON/OFF (door switch).
- System ON/OFF.
- Compressor enabling.
- Defrost elements.
- Evaporator fans.
- Warning buzzer.

CONNECTION DIAGRAMS



SINGLE-PHASE SYSTEMS SLIM SERIES

40 | 41



TECHNICAL CHARACTERISTICS	SLIM BASE2 K	SLIM BASE4 K
DIMENSIONS	215 x 74 x 83 mm	215 x 74 x 83 mm
WEIGHT	0,7 Kg	0,8 Kg
PROTECTION RATING	IP 55	IP 55
POWER SUPPLY	230 V AC ±10% 50/60Hz	230 V AC ±10% 50/60Hz
LOAD TYPE	SINGLE-PHASE	SINGLE-PHASE
WORKING TEMPERATURE	-5 ÷ +50 °C	-5 ÷ +50 °C
STORAGE TEMPERATURE	-10 ÷ +70 °C	-10 ÷ +70 °C
RELATIVE AMBIENT HUMIDITY	< 90% Rh	< 90% Rh
RANGE OF READING	-45 ÷ +45 °C	-45 ÷ +45 °C
DEFROST	OFF-CYCLE	ELECTRICAL
STATUS INDICATORS	LED + DISPLAY	LED + DISPLAY
ALARM SIGNALS	LED + BUZZER	LED + BUZZER
	INPUTS	
AMBIENT PROBE	NTC 10 KΩ	NTC 10 KΩ
EVAPORATOR PROBE		NTC 10 KΩ
DOOR SWITCH	PRESENT	PRESENT
	OUTPUTS	
COMPRESSOR	750 W (1 HP)	750 W (1 HP)
EVAPORATOR FANS		250 W
DEFROST		1500 W (AC1)
COLD ROOM LIGHT	400 W (AC1)	400 W (AC1)

The compact case contains everything required by the installer and a practical assembly guide.



ECP200 BASE

A line of control panels for cold rooms with singlephase compressor up to 2 HP, specially designed to provide greater flexibility at a competitive cost.



ECP200 BASE2

Allows user to control compressor and cold room light. Configurable auxiliary relay or alarm output also available on the ECP200 Base 2A version.

Applications:

- Single-phase system up to 2 HP, off-cycle defrosting.
- Remote control for compressor enabling to be linked to power board.

ECP200 BASE4

Allows user to control all the components on the refrigeration system: compressor, evaporator fans, defrosting heaters and room light. Configurable auxiliary relay or alarm output also available on the ECP200 Base 4A version.

Applications:

- Single-phase static or ventilated system up to 2 HP, off-cycle or electrical defrosting with direct compressor shutdown (or in pump-down mode, on the ECP 200 BASE4 A version).
- Remote control for compressor, defrosting and fans enabling to be linked to power board.
- Device of single-phase evaporating unit with cold solenoid valve or remote motor condenser unit enabling.

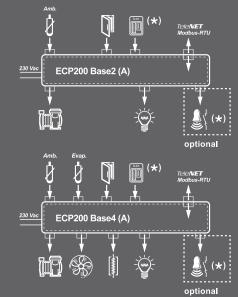
MAIN CHARACTERISTICS

• Direct control of compressor, defrosting heaters, evaporator fans and room light using free-voltage contacts.

- Compact, self-extinguishing ABS housing with IP65 protection rating.
- On "A" versions there is an auxiliary relay with parameter-configurable activation (alarm, temperature set-point, direct frontal pushbutton control, door heater elements, freon solenoid control where pump-down compressor operation is applied).
- RS485 for connection to TeleNET industrial supervision network or Modbus-RTU standard protocol.

CONNECTION DIAGRAM





SINGLE-PHASE SYSTEMS BASE SERIES







TECHNICAL CHARACTERISTICS	ECP200 BASE2	ECP200 BASE4
DIMENSIONS	203 x 193 x 79 mm	203 x 193 x 79 mm
WEIGHT	0,5 Kg	0,5 Kg
PROTECTION RATING	IP 65	IP 65
POWER SUPPLY	230 V AC ±10% 50/60Hz	230 V AC ±10% 50/60Hz
LOAD TYPE	SINGLE-PHASE	SINGLE-PHASE
WORKING TEMPERATURE	-5 ÷ +50°C	-5 ÷ +50°C
STORAGE TEMPERATURE	-10 ÷ +70°C	-10 ÷ +70°C
RELATIVE AMBIENT HUMIDITY	< 90% Rh	< 90% Rh
RANGE OF READING	-45 ÷ +45 °C	-45 ÷ +45 °C
DEFROST	OFF-CYCLE	ELECTRICAL
STATUS INDICATORS	LED + DISPLAY	LED + DISPLAY
ALARM SIGNALS	LED + BUZZER	LED + BUZZER
	INPUTS	
AMBIENT PROBE	NTC 10 KΩ	NTC 10 KΩ
EVAPORATOR PROBE		NTC 10 KΩ
OVERLOAD PROTECTION	PRESENT	PRESENT
DOOR SWITCH	PRESENT	PRESENT
	OUTPUTS	
COMPRESSOR	1500 W (2 HP)	1500 W (2 HP)
DEFROST		3000 W (AC1)
EVAPORATOR FANS		500 W
COLD ROOM LIGHT	800 W (AC1)	800 W (AC1)
ALARM RELAY / AUX (VOLTAGE FREE CONTACT)	PRESENT (ON "A" VERSIONS ONLY)	PRESENT (ON "A" VERSIONS ONLY)
SUPERVISION SYSTEM	TELENET / MODBUS-RTU	TELENET / MODBUS-RTU

ECP300 Base4 VD | ECP400 Base4 VD ECP750 Base4 VD | ECP1000 Base4 VD

A line of control panels for cold rooms with threephase compressor up to 10 HP, specially designed for complete cold room management.

Together with the various options, the different power ranges allow the user to select a unit that is "custommade" to suit the refrigeration system.



APPLICATIONS

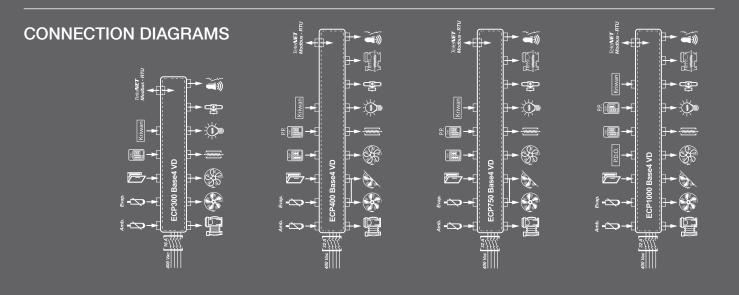
 Complete control of three-phase static or ventilated refrigeration systems up to 10 HP, off-cycle or electrical defrosting.

OPTIONS

- Installation of magnetothermic protection devices instead of fuses.
- Alarm output with free-voltage contact to activate further warning devices such as siren or dialler.
- Pump-down compressor stop.
- Hot-gas defrost control.

MAIN CHARACTERISTICS

- Direct control of compressor, condenser fans, compressor oil heater, defrosting heaters, evaporator fans, solenoid valve, room light and all standard-compliant electrical protection devices.
- Compact, self-extinguishing ABS housing with IP65 protection rating and frontal circuit-breaker.
- Electronic control with wide LED display and userfriendly keypad.
- System status indicated by icons.
- RS485 for connection to TeleNET industrial supervision network or Modbus-RTU standard protocol.



THREE-PHASE SYSTEMS BASE SERIES

- 350 -



145 ----•

290 -

TECHNICAL CHARACTERISTICS ECP300 BASE4 VD ECP400 BASE4 VD ECP750 BASE4 VD ECP1000 BASE4 VD **BOX DIMENSIONS** 290 X 340 X 145 mm 350 X 450 X 160 mm 350 X 450 X 160 mm 350 X 450 X 160 mm WEIGHT PROTECTION RATING IP 65 IP 65 IP 65 IP 65 400 V AC ±10% 400 V AC ±10% 400 V AC ±10% 400 V AC ±10% POWER SUPPLY 50/60 Hz 50/60 Hz THREE-PHASE LOAD TYPE THREE-PHASE THREE-PHASE THREE-PHASE WORKING TEMPERATURE STORAGE TEMPERATURE -10 ÷ +70°C -10 ÷ +70°C -10 ÷ +70°C -10 ÷ +70°C RELATIVE AMBIENT HUMIDITY RANGE OF READING -45 ÷ +45 °C -45 ÷ +45 °C -45 ÷ +45 °C -45 ÷ +45 °C MAIN SWITCH 32 A 16 A THERMAL RELAY THERMAL RELAY THERMAL RELAY OVERLOAD PROTECTION THERMAL RELAY GENERAL PROTECTION CONTROL PEGO PEGO PEGO PEGO ELECTRICAL ELECTRICAL ELECTRICAL ELECTRICAL DEFROSTING PRESENT INSULATION TRANSFORMER PRESENT PRESENT STATUS INDICATORS LED + DISPLAY LED + DISPLAY LED + DISPLAY LED + DISPLAY ALARM SIGNALS LED + BUZZER LED + BUZZER LED + BUZZER LED + BUZZER INPUTS AMBIENT PROBE NTC 10 KΩ NTC 10 KΩ NTC 10 KΩ NTC 10 KΩ EVAPORATOR PROBE PRESENT DOOR SWITCH PRESENT PRESENT PRESENT OIL DIFFERENTIAL PRESSURE SWITCH PRESENT **HIGH/LOW PRESSURE SWITCH** PRESENT PRESENT PRESENT PRESENT KRIWAN[®] CONNECTION PRESENT PRESENT PRESENT PRESENT OUTPUTS 2200÷3000 W (3÷4 3000÷5500 W (4÷7,5 5500÷7500 W (7÷10 COMPRESSOR 2200 W (0,5÷3 HP) HP) HP) **CONDENSER FANS OUTPUT 1** 800 W (1 PH) (1 PH) (1 PH) 2000 W (1 PH / 3PH) 800 W 800 W CONDENSER FANS OUTPUT 2 (SEPARATED) TOTAL TOTAL 2000 W (1 PH / 3PH) **EVAPORATOR FANS** 800 W (1 PH) 2000 W (1 PH / 3PH) 2000 W (1 PH) 2000 W (1 PH) DEFROSTING HEATERS 4000 W (AC1) 9000 W (AC1) 12000 W (AC1) **ROOM LIGHT** PRESENT PRESENT PRESENT PRESENT SOLENOID VALVE PRESENT PRESENT PRESENT PRESENT COMPRESSOR OIL HEATER PRESENT PRESENT PRESENT PRESENT (ON REQUEST) PRESENT ALARM RELAY (ON REQUEST) (ON REQUEST) (ON REQUEST) TELENET / TELENET / TELENET / TELENET / SUPERVISION SYSTEM

MODBUS-RTU

MODBUS-RTU

MODBUS-RTU

MODBUS-RTU

160 -

ECP300 Base4 U VD | ECP400 Base4 U VD ECP750 Base4 U VD | ECP1000 Base4 U VD

A line of power and electronic control panels to manage the three-phase evaporating unit only where devices are served by a compressor rack. Various power ranges and a wide range of optionals allow

you to choose the panel best suited to your system.



APPLICATIONS

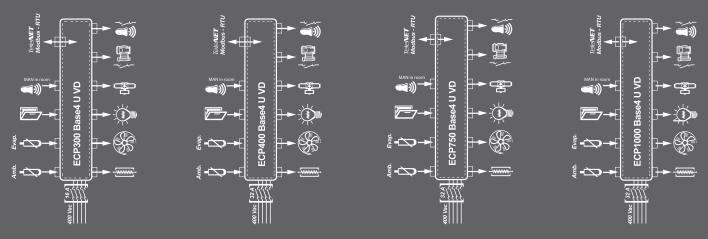
• Control of evaporating unit only with electrical defrost up to 12 kW.

OPTIONS

- Magnetothermic circuit breakers installed instead of fuses.
- Free-voltage contact alarm output to activate other warning devices such as sirens or dialers.

MAIN CHARACTERISTICS


- Enabling for condensing unit, defrosting elements, evaporator fans, solenoid valve, room light and all standard-compliant electrical safeguards.
- Compact, self-extinguishing ABS housing with IP65 protection rating and circuit breaker on front of panel.
- Control electronics with large backlit LCD and user-friendly keypad.
- LED system status indicators.
- RS485 for connection to TeleNET industrial supervision network or Modbus-RTU standard protocol.



CONNECTION DIAGRAMS

THREE-PHASE UNITS BASE SERIES

46 | 47



TECHNICAL CHARACTERISTICS	ECP300 BASE4 U VD	ECP400 BASE4 U VD	ECP750 BASE4 U VD	ECP1000 BASE4 U VD
BOX DIMENSIONS	290 X 340 X 145 mm	350 X 450 X 160 mm	350 X 450 X 160 mm	350 X 450 X 160 mm
WEIGHT	5 Kg	6 Kg	6 Kg	7 Kg
PROTECTION RATING	IP 65	IP 65	IP 65	IP 65
POWER SUPPLY	400 V AC ±10% 50/60 Hz			
LOAD TYPE	THREE-PHASE	THREE-PHASE	THREE-PHASE	THREE-PHASE
WORKING TEMPERATURE	-5 ÷ +50°C	-5 ÷ +50°C	-5 ÷ +50°C	-5 ÷ +50°C
STORAGE TEMPERATURE	-10 ÷ +70°C	-10 ÷ +70°C	-10 ÷ +70°C	-10 ÷ +70°C
RELATIVE AMBIENT HUMIDITY	< 90% Rh	< 90% Rh	< 90% Rh	< 90% Rh
RANGE OF READING	-45 ÷ +45 °C			
MAIN SWITCH	16 A	32 A	32 A	32 A
GENERAL PROTECTION	FUSES	FUSES	FUSES	FUSES
CONTROL	PEGO	PEGO	PEGO	PEGO
DEFROSTING	ELECTRICAL	ELECTRICAL	ELECTRICAL	ELECTRICAL
INSULATION TRANSFORMER		PRESENT	PRESENT	PRESENT
STATUS INDICATORS	LED + DISPLAY	LED + DISPLAY	LED + DISPLAY	LED + DISPLAY
ALARM SIGNALS	LED + BUZZER	LED + BUZZER	LED + BUZZER	LED + BUZZER
	INPU	тѕ		
AMBIENT PROBE	NTC 10 KΩ	NTC 10 KΩ	NTC 10 KΩ	NTC 10 KΩ
EVAPORATOR PROBE	NTC 10 KΩ	NTC 10 KΩ	NTC 10 KΩ	NTC 10 KΩ
DOOR SWITCH	PRESENT	PRESENT	PRESENT	PRESENT
MAN IN COLD-ROOM ALARM	AVAILABLE	AVAILABLE	AVAILABLE	AVAILABLE
	OUTPU	JTS		
EVAPORATOR FANS	500 W (1 PH)	2000 W (1 PH)	2X 2000 W (1 PH)	3X 2000 W (1 PH / 3PH)
DEFROSTING HEATERS	4000 W	7500 W	9000 W	12000 W
ROOM LIGHT	PRESENT	PRESENT	PRESENT	PRESENT
SOLENOID VALVE	PRESENT	PRESENT	PRESENT	PRESENT
ENABLE CONDENSING UNIT	PRESENT	PRESENT	PRESENT	PRESENT
ALARM RELAY	PRESENT (ON REQUEST)			
SUPERVISION SYSTEM	TELENET / MODBUS-RTU	TELENET / MODBUS-RTU	TELENET / MODBUS-RTU	TELENET / MODBUS-RTU



A simple, compact solution for control of the condensing unit: single-phase up to 2 HP and three-phase up to 3 HP.

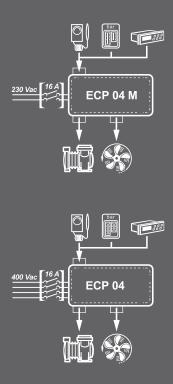
The call can be generated by pressure switch (compressor shutdown in pump-down mode), thermostat or free-voltage contact.



APPLICATIONS

- ECP 04 M Control of condensing unit with single-phase compressor up to 2 HP.
- ECP 04 Control of condensing unit with three-phase compressor up to 3 HP.

CONNECTION DIAGRAMS



MAIN CHARACTERISTICS

- Direct control of compressor, condenser fans and all standard-compliant electrical safeguards.
- Compressor call by pressure switch, thermostat or free-voltage contact.
- Compact unit with self-extinguishing ABS panel and IP65 protection rating plus circuit breaker on front of panel.
- System status indicated by LED icon.



CONDENSING UNITS SINGLE-PHASE OR THREE-PHASE



_____ 210 _____•



— 145 ——•

TECHNICAL CHARACTERISTICS	ECP 04 M	ECP 04
BOX DIMENSIONS	210x260x145 mm	210x260x145 mm
WEIGHT	4 Kg	4 Kg
PROTECTION RATING	IP 65	IP 65
POWER SUPPLY	230 V AC ±10% 50/60 Hz	400 V AC ±10% 50/60 Hz
LOAD TYPE	SINGLE-PHASE	THREE-PHASE
WORKING TEMPERATURE	-5 ÷ +50°C	-5 ÷ +50°C
STORAGE TEMPERATURE	-10 ÷ +70°C	-10 ÷ +70°C
RELATIVE AMBIENT HUMIDITY	< 90% Rh	< 90% Rh
MAIN SWITCH	16 A	16 A
OVERLOAD PROTECTION		THERMAL RELAY
GENERAL PROTECTION	FUSES	FUSES
CONTROL	EXTERNAL PRESSURE SWITCH	EXTERNAL PRESSURE SWITCH
PUMP-DOWN STOP	PRESENT	PRESENT
STATUS INDICATORS	LED	LED
	INPUTS	
THERMOSTAT OR PRESSURE SWITCH	PRESENT	PRESENT
	OUTPUTS	
COMPRESSOR	1500 W (2 HP) (1 PH)	2200 W (3HP) (3PH)
CONDENSER FANS	800 W (1 PH)	800 W (1PH)

ECP 07 10 15 ECP 07 | ECP 10 | ECP 15

A simple, compact solution for control of three-phase condensing units up to 20 HP.

The call can be generated by pressure switch (compressor shutdown in pump-down mode), thermostat or clean contact.



APPLICATIONS

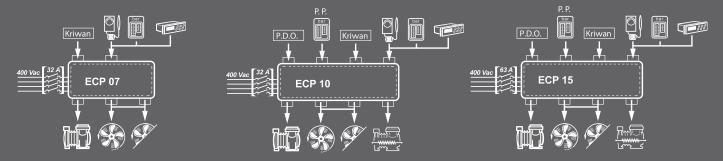
- ECP 07 Control of condensing unit with threephase compressor up to 7 HP.
- ECP 10 Control of condensing unit with threephase compressor up to 10 HP.
- ECP 15 Control of condensing unit with threephase compressor up to 20 HP.



MAIN CHARACTERISTICS

- Direct control of compressor, condenser fans and all standard-compliant electrical safeguards.
- Compressor call by pressure switch, thermostat or clean contact.
- Compact unit with self-extinguishing ABS panel and IP65 protection rating plus circuit breaker on front of panel.
- System status indicated by LED icon.

CONNECTION DIAGRAMS



CONDENSING UNITS THREE-PHASE

50 | 51



TECHNICAL CHARACTERISTICS	ECP 07		ECP 10	ECP 15
BOX DIMENSIONS	290 X 340 X 145 mm		290 X 340 X 145 mm	350 X 450 X 160 mm
WEIGHT	4 Kg		6 Kg	7 Kg
PROTECTION RATING	IP 65		IP 65	IP 65
POWER SUPPLY	400 V AC ±10%	6 50/60 Hz	400 V AC ±10% 50/60 Hz	400 V AC ±10% 50/60 Hz
LOAD TYPE	THREE-PHASE	1	THREE-PHASE	THREE-PHASE
WORKING TEMPERATURE	-5 ÷ +50°C		-5 ÷ +50°C	-5 ÷ +50°C
STORAGE TEMPERATURE	-10 ÷ +70°C		-10 ÷ +70°C	-10 ÷ +70°C
RELATIVE AMBIENT HUMIDITY	< 90% Rh		< 90% Rh	< 90% Rh
MAIN SWITCH	32 A		32 A	63 A
OVERLOAD PROTECTION	THERMAL REL	AY	THERMAL RELAY	THERMAL RELAY
GENERAL PROTECTION	FUSES		FUSES	FUSES
CONTROL	EXTERNAL PRESSURE SWITCH		EXTERNAL PRESSURE SWITCH	EXTERNAL PRESSURE SWITCH
PUMP-DOWN STOP	PRESENT		PRESENT	PRESENT
INSULATION TRANSFORMER	PRESENT		PRESENT	PRESENT
STATUS INDICATORS	LED		LED	LED
		INPUTS		
THERMOSTAT OR PRESSURE SWITCH	PRESENT		PRESENT	PRESENT
OIL DIFFERENTIAL PRESSURE SWITCH			PRESENT	PRESENT
KRIWAN [®] CONNECTION	PRESENT		PRESENTE	PRESENT
CONDENSER FANS REGULATOR PRESS. SWITCH (R.P.S.)			PRESENT	PRESENT
		OUTPUTS		
COMPRESSOR	2200÷5500 W	(3÷7 HP)	5500÷7500 W (7÷10 HP)	7500÷15000 W (10÷20 HP)
CONDENSER FANS OUTPUT 1	800 W (1 PH)	(1 PH)	2000 W (1PH/ 3PH)	2000 W (1PH/ 3PH)
CONDENSER FANS OUTPUT 2 (SEPARATED)	TOTAL	(1 PH)	2000 W (1PH/ 3PH)	2000 W (1 PH / 3PH)
COMPRESSOR OIL HEATER			PRESENT	PRESENT



A line of power boards for refrigeration systems with three-phase compressors up to 10 HP to be linked to a thermostat, thermo-regulator or out-of-room control unit.

An electromechanical timer is incorporated for timed defrosts.



APPLICATIONS

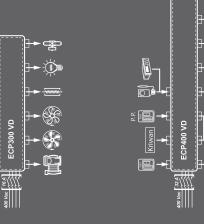
 Control of three-phase static or ventilated refrigeration units up to 10 HP, with electric or off-cycle defrost linked to a thermostat, thermo-regulator or out-of-room control unit that issues a cold request.


OPTIONS


- Installation of magnetothermic circuit breakers instead of fuses.
- Compressor shutdown in pump-down mode.



CONNECTION DIAGRAMS







MAIN CHARACTERISTICS

- Enabling for motor condenser unit, defrosting elements, evaporator fans, solenoid valve, room light, door element and all standard-compliant electrical safeguards.
- Compact unit with self-extinguishing ABS housing panel and IP65 protection rating plus circuit breaker on front of panel.
- Electromechanical timer for timed defrosts
- System status indicated by LED icon.
- Can be controlled by thermostat, thermo-regulator or out-of-room control unit
- Can house thermo-regulator on front of panel.

THREE-PHASE SYSTEMS WITHOUT ELECTRONICS



TECHNICAL CHARACTERISTICS	ECP300 VD	ECP400 VD	ECP750 VD	ECP1000 VD
BOX DIMENSIONS	290 X 340 X 145 mm	350 X 450 X 160 mm	350 X 450 X 160 mm	350 X 450 X 160 mm
WEIGHT	5 Kg	6 Kg	6 Kg	7 Kg
PROTECTION RATING	IP 65	IP 65	IP 65	IP 65
POWER SUPPLY	400 V AC ±10% 50/60 Hz			
LOAD TYPE	THREE-PHASE	THREE-PHASE	THREE-PHASE	THREE-PHASE
WORKING TEMPERATURE	-5 ÷ +50°C	-5 ÷ +50°C	-5 ÷ +50°C	-5 ÷ +50°C
STORAGE TEMPERATURE	-10 ÷ +70°C	-10 ÷ +70°C	-10 ÷ +70°C	-10 ÷ +70°C
RELATIVE AMBIENT HUMIDITY	< 90% Rh	< 90% Rh	< 90% Rh	< 90% Rh
MAIN SWITCH	16 A	32 A	32 A	32 A
OVERLOAD PROTECTION	THERMAL RELAY	THERMAL RELAY	THERMAL RELAY	THERMAL RELAY
GENERAL PROTECTION	FUSES	FUSES	FUSES	FUSES
CONTROL	EXTERNAL ON /OFF EXTERNAL THERMOREGULATOR REMOTE CONTROL PANEL			
DEFROSTING	ELECTRICAL	ELECTRICAL	ELECTRICAL	ELECTRICAL
INSULATION TRANSFORMER		PRESENT	PRESENT	PRESENT
STATUS INDICATORS	LED	LED	LED	LED
ALARM SIGNALS	LED	LED	LED	LED
	INP	UTS		
THERMOSTAT OR PRESSURE SWITCH	PRESENT	PRESENT	PRESENT	PRESENT
OIL DIFFERENTIAL PRESSURE SWITCH				PRESENT
HIGH/LOW PRESSURE SWITCH	PRESENT	PRESENT	PRESENT	PRESENT
KRIWAN [®] CONNECTION	PRESENT	PRESENT	PRESENT	PRESENT
CONDENSER FANS REGULATOR PRESS. SWITCH (R.P.S.)		PRESENT	PRESENT	PRESENT
	OUTI	PUTS		
COMPRESSOR	2200 W (0,5÷3 HP)	2200÷3000 W (3÷4 HP)	3000÷5500 W (4÷7,5 HP)	5500÷7500 W (7÷10 HP)
CONDENSER FANS OUTPUT 1	800 W (1 PH)	800 W (1 PH)	800 W (1 PH)	2000 W (1PH/ 3PH)
CONDENSER FANS OUTPUT 2 (SEPARATED)		(1 PH) TOTAL (1 PH)	(1 PH) TOTAL (1 PH)	2000 W (1PH / 3PH)
EVAPORATOR FANS	800 W (1 PH)	2000 W (1PH)	2000 W (1PH)	2000 W (1PH/ 3PH)
DEFROSTING HEATERS	4000 W (AC1)	7500 W (AC1)	9000 W (AC1)	12000 W (AC1)
ROOM LIGHT	PRESENT	PRESENT	PRESENT	PRESENT
SOLENOID VALVE	PRESENT	PRESENT	PRESENT	PRESENT
COMPRESSOR OIL HEATER		PRESENT	PRESENT	PRESENT

ECP300 VD CR | ECP400 VD CR

ECP750 VD CR | ECP1000 VD CR

A line of power boards for refrigeration systems with three-phase compressors up to 10 HP to be linked to an out-of-room control unit.

Controls and powers the compressor, condenser fans, evaporator fans, solenoid valve, defrost elements managed by means of cold fans and defrost call enabling from out-of-room control unit.



APPLICATIONS

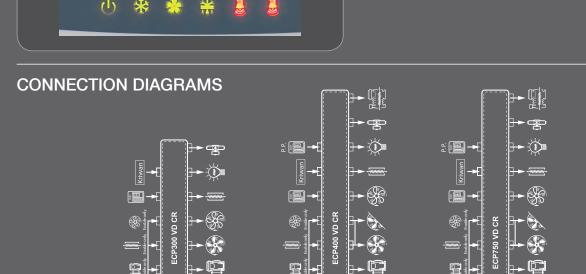
• Control of three-phase static or ventilated refrigeration systems up to 10 HP, with electric or off-cycle defrost linked to an out-of-room control unit.


OPTIONS

- Installation of magnetothermic circuit breakers instead of fuses.
- Compressor shutdown in pump-down mode.
- Datalogger function with PLUS200 EXPERT CR out-of-room controller for temperature and alarms registration.

MAIN CHARACTERISTICS

- Direct control of compressor, condenser fans, compressor oil element, defrost elements, evaporator fans, solenoid valve and all standardcompliant electrical safeguards.
- Compact unit with self-extinguishing ABS housing panel and IP65 protection rating plus circuit breaker on front of panel.
- Electromechanical timer for timed defrosts.
- System status indicated by LED icon.
- Can be controlled by thermostat, thermo-regulator or out-of-room control unit.
- Can house thermo-regulator on front of panel.





THREE-PHASE SYSTEMS

WITHOUT ELECTRONICS FOR REMOTE CONTROL



TECHNICAL CHARAC	CTERISTICS	ECP300 VD CR	ECP400 VD CR	ECP750 VD CR	ECP1000 VD CR
BOX DIMENSIONS		290 X 340 X 145 mm	350 X 450 X 160 mm	350 X 450 X 160 mm	350 X 450 X 160 mm
WEIGHT		5 Kg	6 Kg	6 Kg	7 Kg
PROTECTION RATIN	G	IP 65	IP 65	IP 65	IP 65
POWER SUPPLY		400 V AC ±10% 50/60 Hz			
LOAD TYPE		THREE-PHASE	THREE-PHASE	THREE-PHASE	THREE-PHASE
WORKING TEMPERA	TURE	-5 ÷ +50°C	-5 ÷ +50°C	-5 ÷ +50°C	-5 ÷ +50°C
STORAGE TEMPERA	TURE	-10 ÷ +70°C	-10 ÷ +70°C	-10 ÷ +70°C	-10 ÷ +70°C
RELATIVE AMBIENT	HUMIDITY	< 90% Rh	< 90% Rh	< 90% Rh	< 90% Rh
MAIN SWITCH		16 A	32 A	32 A	32 A
OVERLOAD PROTEC	TION	THERMAL RELAY	THERMAL RELAY	THERMAL RELAY	THERMAL RELAY
GENERAL PROTECT	ION	FUSES	FUSES	FUSES	FUSES
	COMPRESSOR	EXTERNAL ON /OFF	EXTERNAL ON /OFF	EXTERNAL ON /OFF	EXTERNAL ON /OFF
CONTROL	DEFROST	EXTERNAL ON /OFF	EXTERNAL ON /OFF	EXTERNAL ON /OFF	EXTERNAL ON /OFF
	FANS	EXTERNAL ON /OFF	EXTERNAL ON /OFF	EXTERNAL ON /OFF	EXTERNAL ON /OFF
DEFROSTING	DEFROSTING		ELECTRICAL	ELECTRICAL	ELECTRICAL
INSULATION TRANS	INSULATION TRANSFORMER		PRESENT	PRESENT	PRESENT
STATUS INDICATORS		LED	LED LED		LED
ALARM SIGNALS		LED	LED	LED	LED
		INP	UTS		
COMPRESSOR POW	ER	ENABLE ONLY	ENABLE ONLY	ENABLE ONLY	ENABLE ONLY
DEFROST		ENABLE ONLY	ENABLE ONLY	ENABLE ONLY	ENABLE ONLY
EVAPORATOR FANS		ENABLE ONLY	ENABLE ONLY	ENABLE ONLY	ENABLE ONLY
OIL DIFFERENTIAL P	PRESSURE SWITCH				PRESENT
HIGH/LOW PRESSUF	RE SWITCH	PRESENT	PRESENT	PRESENT	PRESENT
KRIWAN [®] CONNECT	ΓΙΟΝ	PRESENT	PRESENT	PRESENT	PRESENT
CONDENSER FANS F SWITCH (R.P.S.)	REGULATOR PRESS.		PRESENT	PRESENT	PRESENT
		OUTI	PUTS		
COMPRESSOR		2200 W (0,5÷3 HP)	2200÷3000 W (3÷4 HP)	3000÷5500 W (4÷7,5 HP)	5500÷7500 W (7÷10 HP)
CONDENSER FANS (OUTPUT 1	800 W (1 PH)	800 W (1 PH)	800 W (1 PH)	2000 W (1PH/ 3PH)
CONDENSER FANS ((SEPARATED)	OUTPUT 2		(1 PH) TOTAL (1 PH)	(1 PH) TOTAL (1 PH)	2000 W (1PH / 3PH)
EVAPORATOR FANS		800 W (1 PH)	2000 W (1PH)	2000 W (1PH)	2000 W (1PH/ 3PH)
DEFROSTING HEATE	ERS	4000 W (AC1)	7500 W (AC1)	9000 W (AC1)	12000 W (AC1)
ROOM LIGHT		PRESENT	PRESENT	PRESENT	PRESENT
SOLENOID VALVE		PRESENT	PRESENT	PRESENT	PRESENT
COMPRESSOR OIL H	IEATER		PRESENT	PRESENT	PRESENT

ECP1500 VD CR | ECP2000 VD CR ECP1500 VD CR | ECP2000 VD CR ECP2500 VD CR

A line of power and control panels for refrigeration systems with three-phase compressor up to 25HP to be linked with an out-of-room control unit (i.e. ECP200 Base4 or SLIM Base4).

Controls and powers the compressor, condenser fans, evaporator fans, solenoid valve, defrost elements managed by means of cold, fans and defrost call enabling from out-of-room control unit. Examples of out-of-room control units to link



APPLICATIONS

• Control of three-phase ventilated refrigeration systems up to 25 HP, with electrical defrost linked to an out-of-room control unit.

OPTIONS

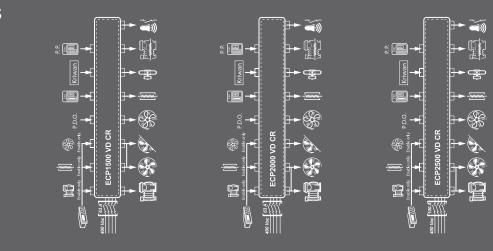
- Compressor shutdown in pump-down mode.
- Datalogger function with external control panel Plus 200 Expert CR for temperatures and alarms recording.

MAIN CHARACTERISTICS

- Direct control of compressor, condenser fans, compressor oil element, defrost elements, evaporator fans, solenoid valve and all standard-compliant electrical safeguards.
- Compact unit with self-extinguishing ABS housing panel and IP65 protection rating plus circuit breaker on front of panel.
- System status indicated by LED icon.
- Alarm signal by voltage-free contact.
- Can be controlled by thermostat, thermo-regulator or out-of-room control unit.



CONNECTION DIAGRAMS



THREE-PHASE SYSTEMS WITHOUT ELECTRONICS FOR REMOTE CONTROL





TECHNICAL CHARA	CTERISTICS	ECP1500 VD CR	ECP2000 VD CR	ECP2500 VD CR
BOX DIMENSIONS		470 X 650 X 210 mm	470 X 650 X 210 mm	470 X 650 X 210 mm
WEIGHT		20 Kg	20 Kg	20 Kg
PROTECTION RATIN	IG	IP 65	IP 65	IP 65
POWER SUPPLY		400 V AC ±10% 50/60 Hz	400 V AC ±10% 50/60 Hz	400 V AC ±10% 50/60 Hz
LOAD TYPE		THREE-PHASE	THREE-PHASE	THREE-PHASE
WORKING TEMPER	ATURE	-5 ÷ +50°C	-5 ÷ +50°C	-5 ÷ +50°C
STORAGE TEMPER/	ATURE	-10 ÷ +70°C	-10 ÷ +70°C	-10 ÷ +70°C
RELATIVE AMBIENT	HUMIDITY	< 90% Rh	< 90% Rh	< 90% Rh
MAIN SWITCH		63 A	63 A	100 A
OVERLOAD PROTEC	CTION	MOTOR CIRCUIT BREAKER	MOTOR CIRCUIT BREAKER	MOTOR CIRCUIT BREAKER
GENERAL PROTECT	ΓΙΟΝ	FUSES	FUSES	FUSES
	COMPRESSOR	EXTERNAL ON /OFF	EXTERNAL ON /OFF	EXTERNAL ON /OFF
CONTROL	DEFROST	EXTERNAL ON /OFF	EXTERNAL ON /OFF	EXTERNAL ON /OFF
	FANS	EXTERNAL ON /OFF	EXTERNAL ON /OFF	EXTERNAL ON /OFF
DEFROSTING		ELECTRICAL	ELECTRICAL	ELECTRICAL
INSULATION TRANS	SFORMER	PRESENT	PRESENT	PRESENT
STATUS INDICATOR	S	LED	LED	LED
ALARM SIGNALS		LED	LED	LED
		INPUTS		
COMPRESSOR		ENABLE ONLY	ENABLE ONLY	ENABLE ONLY
DEFROSTING		ENABLE ONLY	ENABLE ONLY	ENABLE ONLY
EVAPORATOR FANS	3	ENABLE ONLY	ENABLE ONLY	ENABLE ONLY
OIL DIFFERENTIAL	PRESSURE SWITCH	PRESENT	PRESENT	PRESENT
HIGH/LOW PRESSU	RE SWITCH	PRESENT	PRESENT	PRESENT
KRIWAN [®] CONNEC	TION	PRESENT	PRESENT	PRESENT
CONDENSER FANS SWITCH (R.P.S.)	REGULATOR PRESS.	PRESENT	PRESENT	PRESENT
KLIXON CONNECTION EVAPORATOR FANS	ONS FOR CONDENSER /	PRESENT	PRESENT	PRESENT
		OUTPUTS		
COMPRESSOR		7500÷11250 W (10÷15 HP)	11250÷15000 W (15÷20 HP)	15000÷18750 W (20÷25 HP)
CONDENSER FANS	(SEPARATED)	2 X 2000 W (1PH / 3PH)	2 X 2000 W (1PH / 3PH)	2 X 2000 W (1PH / 3PH)
EVAPORATOR FANS	3	2 X 2000 W (3PH)	3 X 2000 W (3PH)	3 X 2000 W (3PH)
DEFROSTING HEAT	ERS	15000 W (AC1)	20000 W (AC1)	25000 W (AC1)
SOLENOID VALVE		PRESENT	PRESENT	PRESENT
COMPRESSOR OIL	HEATER	PRESENT	PRESENT	PRESENT
ALARM RELAY		PRESENT	PRESENT	PRESENT

NANO4 VD | NANO300 VD | NANO400 VD NANO750 VD | NANO1000 VD

A line of power and control boards for refrigeration systems with three-phase compressors up to 10 HP that provide complete cold room management. You can control the room light and the stand-by system using the buttons on the thermostat. Integrated PEGO thermo-regulator controls compressor, ventilation, defrosting and light. The unit also controls the door switch, which automatically turns on the room light, and compressor and fan shutdown.



APPLICATIONS

• Complete control of three-phase static or ventilated refrigeration systems up to 10 HP, with electric or off-cycle defrost.

OPTIONS

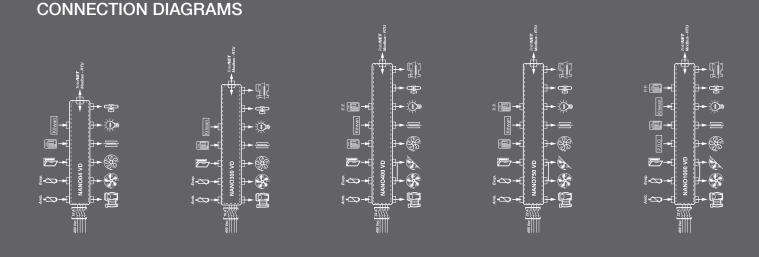
- Installation of magnetothermic circuit breakers instead of fuses.
- Compressor shutdown in pump-down mode.
- Hot gas defrost control.

MAIN CHARACTERISTICS

- Designed to provide an immediate start-up and easy maintenance.
- Direct control of compressor, condenser fans, compressor oil element, defrost elements, evaporator fans, solenoid valve, door heater, room light and all standard-compliant electrical safeguards.
- Compact unit with self-extinguishing ABS housing

panel and IP55 protection rating plus circuit breaker on front of panel.

- Integrated PEGO thermo-regulator (Expert Nano 4CK).
- System status indicated by dysplay.
- Key operated ON/OFF.
- Cold room light ON/OFF switch with key or by means of door switch.
- Key operated manual START/STOP defrosting.
- Clock for programmed defrost (RTC).
- Configurable multifunction output, alternative to the light output.
- RS485 serial connection with Modbus-RTU or Telenet protocol.



THREE-PHASE SYSTEMS WITH THERMO-REGULATOR





TECHNICAL CHARACTERISTICS	NANO04 VD	NANO300 VD	NANO400 VD	NANO750 VD	NANO1000 VD
BOX DIMENSIONS	210 X 260 X 145 mm	290 X 340 X 145 mm	350 X 450 X 160 mm	350 X 450 X 160 mm	350 X 450 X 160 mm
WEIGHT	4 Kg	5 Kg	6 Kg	7 Kg	7 Kg
PROTECTION RATING	IP 55	IP 55	IP 55	IP 55	IP 55
POWER SUPPLY	400 V AC ±10% 50/60 Hz	400 V AC ±10% 50/60 Hz	400 V AC ±10% 50/60 Hz	400 V AC ±10% 50/60 Hz	400 V AC ±10% 50/60 Hz
LOAD TYPE	THREE-PHASE	THREE-PHASE	THREE-PHASE	THREE-PHASE	THREE-PHASE
WORKING TEMPERATURE	-5 ÷ +50°C	-5 ÷ +50°C	-5 ÷ +50°C	-5 ÷ +50°C	-5 ÷ +50°C
STORAGE TEMPERATURE	-10 ÷ +70°C	-10 ÷ +70°C	-10 ÷ +70°C	-10 ÷ +70°C	-10 ÷ +70°C
RELATIVE AMBIENT HUMIDITY	< 90% Rh	< 90% Rh	< 90% Rh	< 90% Rh	< 90% Rh
MAIN SWITCH	16 A	16 A	32 A	32 A	32 A
OVERLOAD PROTECTION	THERMAL RELAY	THERMAL RELAY	THERMAL RELAY	THERMAL RELAY	THERMAL RELAY
GENERAL PROTECTION	FUSES	FUSES	FUSES	FUSES	FUSES
CONTROL	PEGO THERMOREGULATOR (EXPERT NANO 4CK)	PEGO THERMOREGULA- TOR (EXPERT NANO 4CK)	PEGO THERMOREGULA- TOR (EXPERT NANO 4CK)	PEGO THERMOREGULATOR (EXPERT NANO 4CK)	PEGO THERMOREGULATOR (EXPERT NANO 4CK)
DEFROSTING	ELECTRICAL	ELECTRICAL	ELECTRICAL	ELECTRICAL	ELECTRICAL
INSULATION TRANSFORMER		PRESENT	PRESENT	PRESENT	PRESENT
STATUS INDICATORS	DISPLAY	DISPLAY	DISPLAY	DISPLAY	DISPLAY
ALARM SIGNALS	DISPLAY + BUZZER	DISPLAY + BUZZER	DISPLAY + BUZZER	DISPLAY + BUZZER	DISPLAY + BUZZER
CLOCK (RTC)	PRESENT	PRESENT	PRESENT	PRESENT	PRESENT
		INPUTS			
AMBIENT PROBE	NTC 10KΩ	NTC 10KΩ	NTC 10KΩ	NTC 10KΩ	NTC 10KΩ
EVAPORATOR PROBE	NTC 10KΩ	NTC 10KΩ	NTC 10KΩ	NTC 10KΩ	NTC 10KΩ
DOOR SWITCH	PRESENT	PRESENT	PRESENT	PRESENT	PRESENT
OIL DIFFERENTIAL PRESSURE SWITCH					PRESENT
HIGH/LOW PRESSURE SWITCH	PRESENT	PRESENT	PRESENT	PRESENT	PRESENT
KRIWAN®CONNECTION	PRESENT	PRESENT	PRESENT	PRESENT	PRESENT
CONDENSER FANS REGULATOR PRESS. SWITCH (R.P.S)			PRESENT	PRESENT	PRESENT
		OUTPUT			
COMPRESSOR	1800 W (0,5÷2,5 HP)	2200 W (0,5÷3 HP)	2200÷3000 W (3÷4 HP)	3000÷5500 W (4÷7,5 HP)	5500÷7500 W (7÷10 HP)
CONDENSER FANS OUTPUT 1	800 W (1 PH)	800 W (1 PH)	800 W (1 PH)	800 W (1 PH)	2000 W (1PH/ 3PH)
CONDENSER FANS OUTPUT 2			(1 PH) TOTALI (1 PH)	(1 PH) TOTALI (1 PH)	2000 W (1PH / 3PH)
EVAPORATOR FANS	250 W (1 PH)	800 W (1PH)	2000 W (1PH)	2000 W (1PH)	2000 W (1PH/ 3PH)
DEFROSTING HEATERS	1200 W (1 PH)	4500 W (1500 W X 3, AC1)	9000 W (3000 W X 3, AC1)	10500 W (3500 W X 3, AC1)	15000 W (5000 W X 3, AC1)
ROOM LIGHT	PRESENT	PRESENT	PRESENT	PRESENT	PRESENT
SOLENOID VALVE	PRESENT	PRESENT	PRESENT	PRESENT	PRESENT
COMPRESSOR OIL HEATER	PRESENT	PRESENT	PRESENT	PRESENT	PRESENT
SUPERVISION SYSTEM	TELENET / MODBUS-RTU	TELENET / MODBUS-RTU	TELENET / MODBUS-RTU	TELENET / MODBUS-RTU	TELENET / MODBUS-RTU

450

100 miles

• 145 -

5 ct

260 —

340 -

•--

- 210 -

- 290 -

NANO L NANO7,5 U VD | NANO15 U VD NANO19.5 U VD

A line of power and electronic control boards for control of the three-phase evaporating unit only where devices are served by a compressor rack. Cold room light and system stand-by switches incorporated on front of panel. Integrated thermo-regulator controls cold, ventilation and defrosting calls. The unit also controls the door switch, which automatically turns on the room light, fan shutdown and cold call shutdown.



APPLICATIONS

• Control of evaporating unit only with electrical defrost up to 19,5 kw.

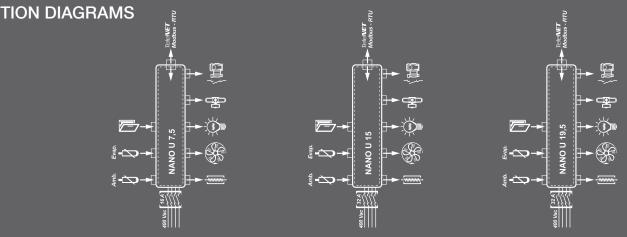
OPTIONS

• Installation of magnetothermic circuit breakers instead of fuses.

MAIN CHARACTERISTICS

- Designed to provide an immediate start-up and easy maintenance.
- Enabling for motor condenser unit, defrosting elements, evaporator fans, solenoid valve, room light, door element and all standard-compliant electrical safeguards.
- Compact, self-extinguishing ABS housing with IP55 protection rating and circuit breaker on front of panel.

- Integrated PEGO thermo-regulator (Expert Nano) 4CK).
- System status indicated by display.
- Key operated ON/OFF.
- Cold room light ON/OFF switch with key or by means of door switch.
- Key operated manual START/STOP defrosting.
- Clock for programmed defrost (RTC).
- Configurable multifunction output, alternative to the light output.
- RS485 serial connection with Modbus-RTU or Telenet protocol.



CONNECTION DIAGRAMS

THREE-PHASE SYSTEMS WITH THERMO-REGULATOR

60 | 61



TECHNICAL CHARACTERISTICS	NANO7,5 U VD	NANO19,5 U VD	NANO19,5 U VD
BOX DIMENSIONS	290 X 340 X 145 mm	350 X 450 X 160 mm	350 X 450 X 160 mm
WEIGHT	5 Kg	6 Kg	7 Kg
PROTECTION RATING	IP 55	IP 55	IP 55
POWER SUPPLY	400 V AC ±10% 50/60 Hz	400 V AC ±10% 50/60 Hz	400 V AC ±10% 50/60 Hz
LOAD TYPE	THREE-PHASE	THREE-PHASE	THREE-PHASE
WORKING TEMPERATURE	-5 ÷ +50°C	-5 ÷ +50°C	-5 ÷ +50°C
STORAGE TEMPERATURE	-10 ÷ +70°C	-10 ÷ +70°C	-10 ÷ +70°C
RELATIVE AMBIENT HUMIDITY	< 90% Rh	< 90% Rh	< 90% Rh
MAIN SWITCH	16 A	32 A	32 A
GENERAL PROTECTION	FUSES	FUSES	FUSES
CONTROL	THERMOREGULATOR PEGO (EXPERT NANO 4CK)	THERMOREGULATOR PEGO (EXPERT NANO 4CK)	THERMOREGULATOR PEGO (EXPERT NANO 4CK)
DEFROSTING	ELECTRICAL	ELECTRICAL	ELECTRICAL
INSULATION TRANSFORMER		PRESENT	PRESENT
STATUS INDICATORS	DISPLAY	DISPLAY	DISPLAY
ALARM SIGNALS	DISPLAY + BUZZER	DISPLAY + BUZZER	DISPLAY + BUZZER
CLOCK (RTC)	PRESENT	PRESENT	PRESENT
	IN	PUTS	
AMBIENT PROBE	NTC 10KΩ	NTC 10KΩ	NTC 10KΩ
EVAPORATOR PROBE	NTC 10KΩ	NTC 10KΩ	NTC 10KΩ
DOOR SWITCH	PRESENT	PRESENT	PRESENT
	OU	TPUTS	
EVAPORATOR FANS	800 W (1 PH)	2000 W X 2 (3 PH)	2000 W X 3 (3 PH)
DEFROSTING HEATERS	7500 W (2500 W X 3, AC1)	15000 W (5000 W X 3, AC1)	19500 W (6500 W X 3, AC1)
ROOM LIGHT	PRESENT	PRESENT	PRESENT
SOLENOID VALVE	PRESENT	PRESENT	PRESENT
ENABLE CONDENSING UNIT	PRESENT	PRESENT	PRESENT
SUPERVISION SYSTEM	TELENET / MODBUS-RTU	TELENET / MODBUS-RTU	TELENET / MODBUS-RTU



CUSTOMER CARE

°C

- - (-)- ·

Strength point is the constant aid supplied directly to the installers, for all the problems which can be discovered during the installation. PEGO goal is to satisfy our Customers solving their specific problems and always designing improved and technologically enhanced products.

lemperatura ambiente

MONITORAGGIO

Descrizione

FARAMETRI

Temperatura ambier

Temperatura sond

Jutput



The DIN NANO 4CK is a 4 relays electronic regulator DIN rail designed to control refrigerated counters, display windows and static or ventilated refrigeration units with off-cycle or electrical defrosting in real time (RTC). It is fitted with three analogue inputs for NTC temperature probes, one of which is configurable as a digital input, an additional digital input, four relays for the compressor control, fans, defrosting function and alarm (the defrosting relay can be configured as light command and the alarm relay as light/AUX) and buzzer.

As option the connection to an echo temperature repetition.



APPLICATIONS

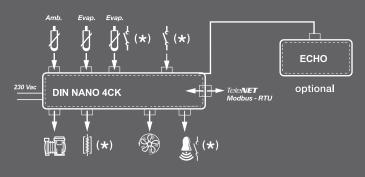
- Control of refrigerated counters, display windows and refrigeration units.
- Control of two evaporators with two temperature probes of end defrost.

MAIN CHARACTERISTICS

- Can be configured for hot or cold applications.
- Can be configured for managing day / night (automatic modification of the setpoint for energy saving) activated by time mode (real time clock) or by means of the digital input.
- Can be configured to manage two evaporators with dual temperature sensor for defrost termination.

CONNECTION DIAGRAM

(*) = Configurable function



- Relay managing compressor and fans of evaporator (2 non-configurable relays) and defrosting resistances, alarm, pump down start, room light and compressor output (2 configurable relays).
- Defrosting activation in real-time, up to 6 starts in 24h.
- Defrosting can be configured for off-cycle, heating element or cycle inversion and frequency and durationcan be set. End-of-defrosting can be based on time or temperature.
- Key operated manual START/STOP defrosting.
- Key operated ON/OFF.
- Cold room light ON/OFF switch with key or by means of door switch (if defrost output is configured like cold room light).
- A temperature repeater echo display is available as an option.
- 3-figure LED display sign, decimal point and plant status icons. Internal buzzer for acoustic signals.
- PEGO programming philosophy guaranteeing immediate start-up.
- RS485 serial connection with Modbus-RTU or Telenet protocol.
- Power supply 230Vac.
- HACCP function with memory and visualization of the last alarm.

ELECTRONIC REGULATORS DIN NANO SERIES

DIN NANO 4CK

121,50 _____





• 71 ---•


ECHO





23,1

TECHNICAL CHARACTERISTICS	DIN NANO 4CK
DIMENSIONS	DIN NANO 4CK: 105 x 121,5 x 71 mm - ECHO: 93 x 37 x 23,1 mm
WEIGHT	0,5 Kg
PROTECTION RATING (DISPLAY ECHO)	IP 65 with front board installation
POWER SUPPLY	230 V AC ± 10% 50/60 Hz
ABSORBED POWER	5 VA max
WORKING TEMPERATURE	-5 ÷ +50°C
STORAGE TEMPERATURE	-10 ÷ +70°C
RELATIVE AMBIENT HUMIDITY	< 90 % Rh
DISPLAY	3-Digit with sign, decimal point and LED status indicators
RESOLUTION	0,1 °C.
PROBE PRECISION (electronic)	± 0,5 °C
READING RANGE	- 45÷99 °C
CONNECTION	Screw removable clamps
SOFTWARE CLASS	A / parameters saved on non-volatile memory (EEPROM)
CLOCK (RTC)	PRESENT
	INPUTS
ANALOGUE	2 inputs for NTC probes (10KΩ 1% a 25°C)
DIGITAL	1 input (free voltage contact)
CONFIGURABLE	1 input for NTC probes (10K Ω 1% at 25°C) or digital input (free voltage contact)
	OUTPUTS
COMPRESSOR RELAY	(DO1) N.O. 16(6)A / 250V~
HEATINGS ELEMENTS RELAY	(DO2) N.O. 16(6)A / 250V~
FAN RELAY	(DO3) N.O. 16(6)A / 250V~
ALARM/AUX RELAY	(DO4) N.O. 8(3)A / 250V~
BUZZER	PRESENT
SUPERVISION SYSTEM	TELENET / MODBUS-RTU



PEV PULSE

Electronic regulator for control of electronic expansion valve. Configurable with remote display or integrated display, it integrates the control for the electronic expansion valve 230 VAC ON/OFF. Control for evaporator overheat.

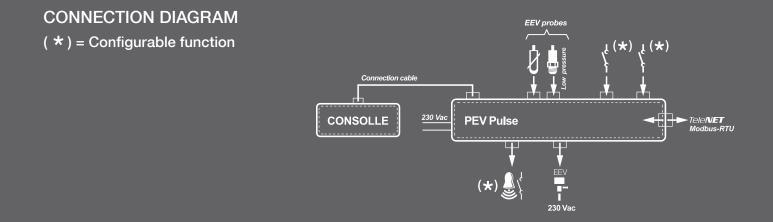


APPLICATIONS

• Refrigerated counters and cold room.

MAIN CHARACTERISTICS

- Control of electronic expansion valve ON/OFF with 230 VAC coil.
- Integrated or remoted console of control.
- Serial RS485 connection with TeleNET or Modbus protocol selectable by parameter.
- Two configurable digital input.
- Suction temperature probe and evaporation pressure probe for control of evaporator overheat.
- IP65 remote display protection.
- Easy startup with 4 settings built in for the different application.



CONTROLLERS FOR EEV PULSE SERIES

CONSOLLE

PEV PULSE

121,50 _____



• 105 - •




• 71 ---•

— 93 —



23,1

TECHNICAL CHARACTERISTICS	PEV PULSE	
DIMENSIONS	PEV PULSE: 105 x 121,5 x 71 mm CONSOLLE: 93 x 37 x 23,1 mm	
WEIGHT	0,5 Kg	
DISPLAY PROTECTION RATE	IP 65	
POWER SUPPLY	230 V AC ± 10% 50/60 Hz	
LOAD TYPE	SINGLE-PHASE	
WORKING TEMPERATURE	-5 ÷ +50°C	
STORAGE TEMPERATURE	-10 ÷ +70°C	
RELATIVE AMBIENT HUMIDITY	< 90 % Rh	
STATUS INDICATOR	LED + DISPLAY	
ALARM SIGNALS	LED + BUZZER	
INF	PUTS	
DIGITAL INPUT	N°2 CONFIGURABLE	
SUCTION PROBE	NTC 10 KΩ	
EVAPORATION PRESSURE PROBE	4-20MA / 0-5V RATIO	
OUTPUTS		
ELECTRONIC EXPANSION VALVE	PULSE 230 VAC	
ALARM RELAY	PRESENT	
SUPERVISION SYSTEM	TELENET / MODBUS - RTU	



DIN NANO 3RK

DIN NANO 3RK is a 4-relay DIN rail electronic regulator for managing the refrigeration control unit which controls up to a maximum of three compressors or up to three fans of the condensation group depending on the measured pressure.



APPLICATIONS

- Compressor control of refrigeration control unit.
- Condensation fan control of refrigeration control unit.

MAIN CHARACTERISTICS

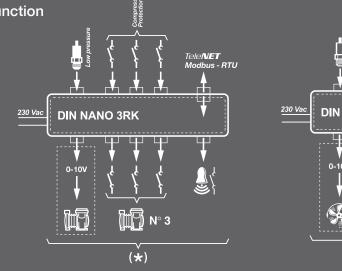
- Configurable to control compressors (up to a maximum of 3) or condensation fans (up to a maximum of 3).
- Analogue 0-10V output for speed regulation instead of digital outputs controlling condensation fans / compressor.
- Pressure transducer reading display in Bar or

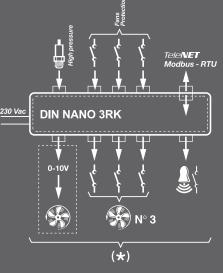
in °C (conversion depending on type of refrigerant gas selected).

- Compressor/fan rotation depending on operating time.
- Management of compressors with the same or different powers.
- Management of n. of outputs used.
- Sideband adjustment.
- 3-figure LED display sign, decimal point and plant status icons.
- RS485 serial connection with Modbus-RTU or Telenet protocol.
- PEGO programming philosophy guaranteeing immediate start-up.
- Power supply 230Vac.

CONNECTION DIAGRAMS

 $(\star) = Configurable function$





CONTROLLERS FOR COMPRESSOR RACKS DIN NANO SERIES

DIN NANO 3RK



TECHNICAL CHARACTERISTICS	DIN NANO 3RK	
DIMENSIONS	DIN NANO 3RK: 105 x 121,5 x 71 mm	
WEIGHT	0,5 Kg	
POWER SUPPLY	230 V AC ± 10% 50/60 Hz	
ABSORBED POWER	5 VA max	
WORKING TEMPERATURE	-5 ÷ +50°C	
STORAGE TEMPERATURE	-10 ÷ +70°C	
RELATIVE AMBIENT HUMIDITY	< 90 % Rh	
DISPLAY	3-Digit with sign, decimal point and LED status indicators	
CONNECTION	Screw removable clamps	
INPUTS		
ANALOGUE	1 input 4-20mA for pressure probe	
DIGITAL	3 alarm inputs (free voltage contact)	
OUTPUTS		
COMPRESSOR RELAY 1 / CONDENSER FANS 1	(DO1) N.O. 16(6)A / 250V	
COMPRESSOR RELAY 2 / CONDENSER FANS 2	(DO2) N.O. 16(6)A / 250V	
COMPRESSOR RELAY 3 / CONDENSER FANS 3	(DO3) N.O. 16(6)A / 250V	
ALARM / AUX RELAY	(DO4) N.O. 8(3)A / 250V	
ANALOGUE OUTPUT FOR COMPRESSOR / FANS	0-10VDC	
SUPERVISION SYSTEM	TELENET / MODBUS-RTU	

VISION SC 600

Electronic controller for compressor rack management. Allows control of compressors and condenser fans, adjusted with pressure sensor (high and low pressure).



APPLICATIONS

- Compressor rack.
- Electrical board design according to customer specifications.

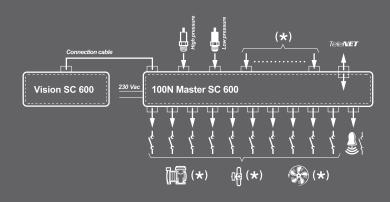
FUNCTIONS

- Sideband adjustment.
- It can be configured to control the compressors, compressor splitting valves and condenser fans (up to a max. of 10 outputs).
- Compressor/fan rotation depending on the operation timing.
- Analogue output 0-10V for compressor inverter control.
- Analogue output 0-10V to adjust the speed of the condensation fans.
- LCD screen simultaneously displays high and low pressure, output status (on, off, starting or shutting down).
- Pressure transducer reading display in Bar or in °C (conversion depending on type of refrigerant gas selected).
- Alarm logo management.
- RS485 serial connection with Modbus-RTU or Telenet (TWMP) protocol.

MAIN CHARACTERISTICS


- Pego compressor rack controllers distinguish themselves by simplicity of installation and parameter configuration.
- The installer can configure the controller and start the rack just by making a few simple settings.

CONNECTION DIAGRAM




100N MASTER SC 600

VISION SC 600



TECHNICAL CHARACTERISTICS	VISION SC 600	
DIMENSIONS	100N MASTER SC 600: 175 x 121,50 x 71 mm VISION SC 600: 158 x 70 x 32 mm	
WEIGHT	0,7 Kg	
PROTECTION RATING	IP 65 (KEYBOARD/DISPLAY)	
POWER SUPPLY	230 V AC ±10% 50/60 Hz	
LOAD TYPE	SINGLE-PHASE	
WORKING TEMPERATURE	-5 ÷ +50°C	
STORAGE TEMPERATURE	-10 ÷ +70°C	
RELATIVE AMBIENT HUMIDITY	< 90% Rh	
CONTROL	PEGO	
STATUS INDICATORS	DISPLAY LCD WITH BACKLIGHT	
ALARM SIGNALS	DISPLAY + BUZZER	
INPUTS		
	INPUTS	
HIGH PRESSURE PROBE	INPUTS 4 ÷ 20 mA CONFIGURABLE	
HIGH PRESSURE PROBE		
	4 ÷ 20 mA CONFIGURABLE	
LOW PRESSURE PROBE	4 ÷ 20 mA CONFIGURABLE 4 ÷ 20 mA CONFIGURABLE N° 15 CONFIGURABLE AS: COMPRESSOR ALARM 1 10, FAN ALARM 1 10, COMPRESSORS ALARM (DISPLAY ONLY), FANS ALARM (DISPLAY ONLY), CENTRAL ALARM IN MANUAL, FREON LEVEL ALARM, HIGH PRESSURE ALARM, LOW PRESSURE	
LOW PRESSURE PROBE	4 ÷ 20 mA CONFIGURABLE 4 ÷ 20 mA CONFIGURABLE N° 15 CONFIGURABLE AS: COMPRESSOR ALARM 1 10, FAN ALARM 1 10, COMPRESSORS ALARM (DISPLAY ONLY), FANS ALARM (DISPLAY ONLY), CENTRAL ALARM IN MANUAL, FREON LEVEL ALARM, HIGH PRESSURE ALARM, LOW PRESSURE ALARM, REMOTE STAND-BY.	
LOW PRESSURE PROBE	4 ÷ 20 mA CONFIGURABLE 4 ÷ 20 mA CONFIGURABLE N° 15 CONFIGURABLE AS: COMPRESSOR ALARM 1 10, FAN ALARM 1 10, COMPRESSORS ALARM (DISPLAY ONLY), FANS ALARM (DISPLAY ONLY), CENTRAL ALARM IN MANUAL, FREON LEVEL ALARM, HIGH PRESSURE ALARM, LOW PRESSURE ALARM, REMOTE STAND-BY. OUTPUTS	
LOW PRESSURE PROBE DIGITAL RELAY (ON/OFF STATUS)	4 ÷ 20 mA CONFIGURABLE 4 ÷ 20 mA CONFIGURABLE N° 15 CONFIGURABLE AS: COMPRESSOR ALARM 1 10, FAN ALARM 1 10, COMPRESSORS ALARM (DISPLAY ONLY), FANS ALARM (DISPLAY ONLY), CENTRAL ALARM IN MANUAL, FREON LEVEL ALARM, HIGH PRESSURE ALARM, LOW PRESSURE ALARM, REMOTE STAND-BY. OUTPUTS N°10 CONFIGURABLE	



VISION TOUCH THR

CAPACITIVE TOUCH control for humidity and temperature management with all seasoning functions.

It offers a smart TFT 7" display equipped with a capacitive touch screen, state-of-theart software and an advanced interface for easy and intuitive use.



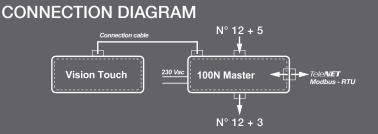
APPLICATIONS

- Seasoning/drying rooms.
- Storage rooms with or without humidity control.
- Climatic rooms for humidostatic tests, temperature and climatic cycles.

MAIN CHARACTERISTICS

- TFT 7" high definition dysplay (800x480 WVGA), led backlighting and capacitive touch screen.
- Front with 1,1 mm chemically treated glass.
- Ability to reverse the viewing angle of the display to ensure the possibility of mounting at any height.
- Devices: USB 2.0, microSD, RS485.
- Acustic signals.
- IP65 frontal protection.
- Light sensor for the automatic regulation of brilliance.
- High quality design and icons.
- Touch screen interface with gestures, for a more intuitive control.
- Clock and calendar (RTC).
- Different password for user and installator function.
- Multilingual.
- Customizable user parameters menu (it allows to hide the functions not used, semplifying the menu).
- Contestual help in parameters configuration menu.
- Software updating from microSD or USB.
- Alarm register with popup advice messages.
- Advanced HACCP function with detailed temperature and humidity alarms memorization.
- 20 programmes completely customizable can be memorized on the equipment.
- Possibility of exporting and importing programmes and paramenters on USB or microSD supports.
- Automatical management of 21 functions for each programme.
- Manual or automatical functioning with selectioned programme execution.
- Possibility of forcing a manual skipping phase during the execution of a programme.

- Possibility of setting the execution modality at the end of an automatic programme such as: maintenance / cyclical / stand by (for this last one you have also the possibility of activating the alarm of programme finished).
- Diagram of the programme in execution with different progresses (phases already executed, phases in execution and phases to be executed) and representation of all the setted values and all the remaining times.
- Temperature regulation range: -45°C/+99°C; humidity regulation range: 0-100 R.H.%
- Heat and humidity can b e excluded to manage storage cells with defrost activation.
- Dehumidifying programme with cold / hot / indipendent free voltage contact.
- Functions management: temperature (hot/cold) and humidity (humidifying/dehumidifying) regulation; defrosting (electrical or hot gas); refreshment; dripping; programmed or automatic air exchanges with energy saving function and external temperature/humidity probes reading; modular valves hot/cold water management; essence input in automatic programs management; evaporator fans speed management (digital outputs slow/fast or with 0-10V signal); possibility of activate internal air re-circles for destratification.
- "Test center" mood for verifying in simple and intuitive way all the digital and analogical inputs/outputs.
- Serial RS485 connection with TeleNET or Modbus protocol selectable by parameter.



SINGLE-PHASE SEASONING VISION TOUCH SERIES

72 | 73



TECHNICAL CHARACTERISTICS	VISION TOUCH
DIMENSION	100N MASTER: 175 x 121,50 x 71 mm VISION TOUCH: 191 x 151 x 44 mm
WEIGHT	1 Kg
PROTECTION RATING	IP 65 (CONTROL)
POWER SUPPLY	MASTER: 230 V AC ± 10% 50/60 Hz VISION TOUCH: 12 - 40 VDC + 10/-15% CLASSE 2 12 - 24 VAC + 10/-15% 15VA (POSSIBILITY OF DERIVING THE SUPPLYING FROM THE MASTER)
LOAD TYPE	SINGLEPHASE
WORKING TEMPERATURE	-5 ÷ +50°C
STORAGE TEMPERATURE	-10 ÷ +70°C
RELATIVE AMBIENT HUMIDITY	< 90 % Rh
STATUS INDICATOR	DISPLAY TFT TOUCH CAPACITIVE 7"
ALARM SIGNALS	DISPLAY + BUZZER + RELÈ

VISION TOUCH DISPLAY CHARACTERISTICS

DIMENSION	191 x 151 x 44 mm		
TOUCH TECHNOLOGY	CAPACITIVE, SINGLE-TOUCH		
DISPLAY	TFT-LCD 7"		
DEFINITION	800X480 WGA		
BACK-LIGHTING	LED		
COLOURS	16.7 MILLIONS		
BRILLIANCE	350 CD/M ² TYP.		
CONTRAST	500 TYP.		
FONT TRUE TYPE	YES		
MULTILINGUAL	YES		
ALARM, HISTORY, PASSWORD	YES		
HARDWARE REAL TIME CLOCK	YES		
DEVICES	USB 2.0 / MEMORY CARD MICROSD / RS485		
BUZZER	YES		
SIGNALLING LED	2 (FRONTALS)		
LIGHT SENSOR	YES (FRONTAL)		
MATERIAL	CONTAINER: SELF-EXTINGUISHING ABS FRONT: 1,1MM CHEMICALLY TREATED GLASS.		

100N MASTER 2 CHARACTERISTICS

ANALOGICAL INPUTS	5 CONFIGURABLE AS: (NTC) TEMPERATURE AMBIENCE, (NTC) TEMPERATURE PROBES FINISHED DEFROST, (4-20 MA) EXTERNAL HUMIDITY, (NTC) EXTERNAL TEMPERATURE, (NTC) HOT WATER TEMPERATURE, (NTC) COLD WATER TEMPERATURE.
DIGITAL INPUTS	12 CONFIGURABLE AS: MICRO DOOR; REMOTE STAND-BY; REMOTE DISABLING HUMIDITY; REMOTE DISABLING HOT; GENERAL ALARM; ALARM MAN IN COLD ROOM.
OUTPUTS RELAY	12 (N.1 30A AC1 /N.11 16A AC1) CONFIGURABLE AS: HOT, COLD, HUMIDIFYING, DEHUMIDIFYING, AIR EXCHANGING SHUTTER, EVAPORATOR FANS HIGH SPEED, EVAPORATOR FANS LOW SPEED, ALARM, ESSENCE, ROOM LIGHT, REFRESHMENT, FINISHED PROGRAMME ADVISE.
ANALOGICAL OUTPUTS	3 (0-10 V) CONFIGURABLE AS: SPEED EVAPORATOR FANS, MODULAR HOT WATER VALVE, MODULAR COLD WATER VALVE.

VISION THR

Temperature and humidity control complete with specific seasoning functions. Flexible programming also makes it ideal for simple storage purposes.

Programming up to five recipes, of seven phases each, settable and customizable.



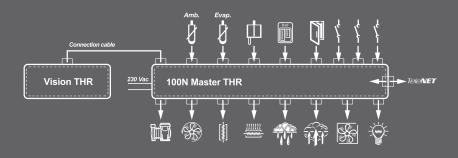
APPLICATIONS

- Seasoning/drying rooms.
- Germination rooms with day/night cycles.
- Storage rooms with or without humidity control.

MAIN CHARACTERISTICS

- Backlit LCD screen.
- Clock and calendar.
- Manual or automatic mode.
- Up to 5 recipes completely customazible.
- Automatic management of 7 phases for each recipe (dripping first phase, seasoning/ conservation last phase).
- Simple programming and selection of set recipes.
- Possibility of join together more recipes for exceeding the 7 phases limit.
- Heat and humidity can be excluded to manage storage cells with defrost activation.
- Temperature to one decimal point.
- Password for keypad lock.
- Day/night cycle for germination systems with double set-point.
- Dehumidification program with cold or heat call.





SINGLE-PHASE SEASONING VISION SERIES

74 | 75

100N MASTER THR

VISION THR



TECHNICAL CHARACTERISTICS	VISION THR	
DIMENSIONS	100N MASTER THR: 175 x 121,50 x 71 mm VISION THR: 158 x 70 x 32 mm	
WEIGHT	1 Kg	
PROTECTION RATING		
POWER SUPPLY	230 V AC ±10% 50/60 Hz	
LOAD TYPE	SINGLE-PHASE	
WORKING TEMPERATURE	-5 ÷ +50°C	
STORAGE TEMPERATURE		
RELATIVE AMBIENT HUMIDITY	< 90% Rh	
RANGE OF READING	-45 ÷ +45°C	
STATUS INDICATORS	DISPLAY LCD WITH BACKLIGHT	
ALARM SIGNALS	DISPLAY + BUZZER	
INPUTS		
AMBIENT PROBE	NTC 10 KΩ	
EVAPORATOR PROBE	NTC 10 KΩ	
HUMIDITY PROBE	4 ÷ 20 mA (0 ÷ 100% Rh)	
OVERLOAD PROTECTION	PRESENT	
DOOR SWITCH	PRESENT	
OUTPUTS		
COMPRESSOR	1500 W (2 HP)	
EVAPORATOR FANS	500 W	
DEFROSTING HEATERS	1500 W (AC1)	
HOT HEATERS	1500 W	
ENABLE HUMIDIFIERS	500 W	
ENABLE DEHUMIDIFIERS	500 W	
AIR CHANGE	500 W	
PAUSE	500 W	
ROOM LIGHT	800 W (AC1)	
ALARM RELAY	PRESENT	
SUPERVISION SYSTEM	TELENET	



PLUS100 THR

Temperature and humidity control complete with specific seasoning functions. Flexible programming also makes it ideal for simple storage purposes.

Programming up to five recipes, of seven phases each, settable and customizable.



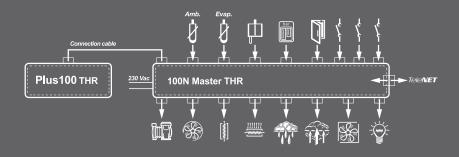
APPLICATIONS

- Seasoning/drying rooms.
- Germination rooms with day/night cycles.
- Storage rooms with or without humidity control.

MAIN CHARACTERISTICS

- Backlit LCD screen.
- Clock and calendar.
- Manual or automatic mode.
- Up to 5 recipes completely customazible.
- Automatic management of 7 phases for each recipe (dripping first phase, seasoning/ conservation last phase).
- Simple programming and selection of set recipes.
- Possibility of join together more recipes for exceeding the 7 phases limit.
- Heat and humidity can be excluded to manage storage cells with defrost activation.
- Temperature to one decimal point.
- Password for keypad lock.
- Day/night cycle for germination systems with double set-point.
- Dehumidification program with cold or heat call.





SINGLE-PHASE SEASONING PLUS SERIES

76 | 77

100N MASTER THR

PLUS100 THR



TECHNICAL CHARACTERISTICS	VISION THR	
DIMENSIONS	100N MASTER THR: 175 x 121,50 x 71 mm PLUS100 THR: 210 x 110 x 35 mm	
WEIGHT	1 Kg	
PROTECTION RATING	IP 55 (KEYBOARD/DISPLAY)	
POWER SUPPLY	230 V AC ±10% 50/60 Hz	
LOAD TYPE	SINGLE-PHASE	
WORKING TEMPERATURE	-5 ÷ +50°C	
STORAGE TEMPERATURE	-10 ÷ +70°C	
RELATIVE AMBIENT HUMIDITY	< 90% Rh	
RANGE OF READING-45 ÷ +45°C		
STATUS INDICATORS DISPLAY LCD WITH BACKLIGHT		
ALARM SIGNALS	DISPLAY + BUZZER	
INPUTS		
AMBIENT PROBE	NTC 10 KΩ	
EVAPORATOR PROBE	NTC 10 KΩ	
HUMIDITY PROBE	4 ÷ 20 mA (0 ÷ 100% Rh)	
OVERLOAD PROTECTION	PRESENT	
DOOR SWITCH	PRESENT	
OUTPUTS		
COMPRESSOR	1500 W (2 HP)	
EVAPORATOR FANS	500 W	
DEFROSTING HEATERS	1500 W (AC1)	
HOT HEATERS	1500 W	
ENABLE HUMIDIFIERS	500 W	
ENABLE DEHUMIDIFIERS	500 W	
AIR CHANGE	500 W	
PAUSE	500 W	
ROOM LIGHT	800 W (AC1)	
ALARM RELAY	PRESENT	
SUPERVISION SYSTEM	TELENET	



PLUS100 AB

Electronic control unit for the management of quick-refrigeration systems and deep freezers.

It is possible to set different timed or product core temperature-based quick-refrigeration programs, execute positive or negative temperature quick-refrigeration and apply timed or temperature-based deep-freezing and mixed programs.



APPLICATIONS

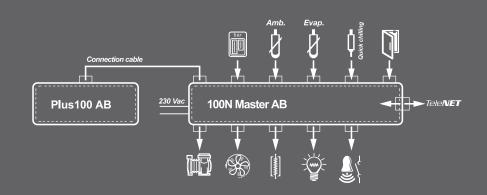
- Cabinets and quick-refrigeration rooms (positive / negative temperature).
- Product deep-freezing.

FUNCTIONS

- Timed or temperature-based quick-refrigeration.
- Timed or temperature-based deep-freezing.
- Mixed quick-refrigeration/deep-freezing function.
- Storage with electrical defrost.
- Min. and max. temperature limits for the final user.
- Activation of fans to de-layer the air.
- Defrosts in real time clock mode.

MAIN CHARACTERISTICS

- The Plus100 AB electronic controller allows complete management of all the components on a refrigeration plant such as the compressor, evaporator fans, defrosting elements and room light.
- The LCD screen shows cold room and product core temperatures simultaneously.
- Where time-based programs are used the clock field shows the remaining time.
- Compressor control during quick-refrigeration is optimised to ensure that quick-refrigeration of the product occurs under the best possible conditions.



CONNECTION DIAGRAMS

QUICK-REFRIGERATION SINGLE-PHASE PLUS SERIES

78 | 79

100N MASTER AB

• 175 -




• 71 -•

•

PLUS100 AB



TECHNICAL CHARACTERISTICS	PLUS100 AB	
DIMENSIONS	100N MASTER AB: 175 x 121,50 x 71 mm PLUS100 AB: 210 x 110 x 35 mm	
WEIGHT	1 Kg	
PROTECTION RATING	IP 55 (KEYBOARD/DISPLAY)	
POWER SUPPLY	230 V AC ±10% 50/60 Hz	
LOAD TYPE	SINGLE-PHASE	
WORKING TEMPERATURE	-5 ÷ +50°C	
STORAGE TEMPERATURE	-10 ÷ +70°C	
RELATIVE AMBIENT HUMIDITY	< 90% Rh	
STATUS INDICATORS	DISPLAY LCD WITH BACKLIGHT	
ALARM SIGNALS	DISPLAY + BUZZER	
INPUTS		
AMBIENT PROBE	NTC 10 KΩ	
EVAPORATOR PROBE	NTC 10 KΩ	
FOOD PROBE	NTC 10 KΩ	
OVERLOAD PROTECTION	PRESENT	
FANS PROTECTION	PRESENT	
DOOR SWITCH	PRESENT	
OUT	PUTS	
COMPRESSOR	1500 W (2 HP)	
EVAPORATOR FANS	500 W	
DEFROSTING HEATERS	1500 W (AC1)	
ROOM LIGHT	800 W (AC1)	
ALARM RELAY	PRESENT	
SUPERVISION SYSTEM	TELENET	



VISION TOUCH PAN

Capacitive Touch control designed for pause-leavening rooms.

It offers a smart TFT 7" display equipped with a capacitive touch screen, state-of-theart software and an advanced interface for easy and intuitive use.



APPLICATIONS

- Cabinets, counters and pause-leavening rooms for small and large bakeries and confectionaries.
- Can replace other pause-leavening controls on existing plants.

TECHNICAL CHARACTERISTICS

- Hot manual mode (leavening).
- Cold manual mode (accumulation).
- Manages automatic retarding programs that can be customised, consisting of a maximum of 9 steps that can be set (2 accumulation phases, 3 preservation phases, 3 leavening phases and 1 resting phase); the following is possible for each phase:
 - enable its operation (with the exception of Preservation phase 3 that is always present);
 - set the functions enabled in the phase (Cold, Hot, Humidify and Dehumidify);
 - phase duration, Temperature setpoint and Humidity setpoint;
 - select the evaporator fan speed and continuous fan forcing;
 switch to enable temperature threshold management, below
 - which humidity control is inhibited;
 - switch to enable defrosting for the accumulation and preservation phases. (At the beginning of the leavening phase, a defrosting phase is launched, if enabled, and this is then inhibited during the leavening and resting phases);
 - switch to enable the gradual increase to reach the Temperature setpoint (only for the leavening phases).
- Possibility of enabling a warning for the end of program and oven advance ignition command.
- Store up to 12 programs in the internal memory with the option of exporting them to a USB or microSD.
- Diagram of the program in execution with progress display (completed phases, phases in progress and phases yet to be executed) and a representation of the set values and of all the remaining times.
- Temperature adjustment range: -45°C/+99°C; humidity adjustment range: 0-100 R.H.%
- Remote control of PEGO EasySteam humidifier.

GENERAL CHARACTERISTICS

- TFT 7" high definition dysplay (800x480 WVGA), led backlighting and capacitive touch screen.
- Front with 1,1 mm chemically treated glass.
- Ability to reverse the viewing angle of the display to ensure the possibility of mounting at any height.
- Devices: USB 2.0, microSD, RS485.
- Acustic signals.
- IP65 frontal protection.
- High quality design and icons.
- Touch screen interface with gestures, for a more intuitive control.
- Clock and calendar (RTC).
- Different password for user and installator function.
- Multilingual.
- Customizable user parameters menu (it allows to hide the functions not used, semplifying the menu).
- Contextual help in parameters configuration menu.
- Software updating from microSD or USB.
- Ability to export and import parameters on USB or microSD media.
- · Alarm history combined with popup warning messages.
- Advanced HACCP function with detailed temperature and humidity alarms memorization.
- "Test center" mood for verifying in simple and intuitive way all the digital and analogical inputs/outputs.
- RS485 serial connection with TeleNET or Modbus protocol which can be selected in the parameters.

CONNECTION SCHEME


N° 12 + 3

PAUSE-LEAVENING SINGLE-PHASE VISION TOUCH SERIES

100N MASTER 2

• 175 -

100N Master









TECHNICAL CHARACTERISTICS	VISION TOUCH
DIMENSION	100N MASTER: 175 x 121,50 x 71 mm VISION TOUCH: 191 x 151 x 44 mm
WEIGHT	_ 1 Kg
PROTECTION RATING	IP 65 (CONTROL)
POWER SUPPLY	MASTER: 230 V AC ± 10% 50/60 Hz VISION TOUCH: 12 - 40 VDC + 10/-15% CLASSE 2 12 - 24 VAC + 10/-15% 15VA (POSSIBILITY OF DERIVING THE SUPPLYING FROM THE MASTER)
LOAD TYPE	SINGLEPHASE
WORKING TEMPERATURE	-5 ÷ +50°C
STORAGE TEMPERATURE	-10 ÷ +70°C
RELATIVE AMBIENT HUMIDITY	< 90 % Rh
STATUS INDICATOR	DISPLAY TFT TOUCH CAPACITIVE 7"
ALARM SIGNALS	DISPLAY + BUZZER + RELÈ

VISION TOUCH DISPLAY CHARACTERISTICS

DIMENSION	191 x 151 x 44 mm		
TOUCH TECHNOLOGY	CAPACITIVE, SINGLE-TOUCH		
DISPLAY	TFT-LCD 7"		
DEFINITION	800X480 WGA		
BACK-LIGHTING	LED		
COLOURS	16.7 MILLIONS		
BRILLIANCE	350 CD/M ² TYP.		
CONTRAST	500 TYP.		
FONT TRUE TYPE	YES		
MULTILINGUAL	YES		
ALARM, HISTORY, PASSWORD	YES		
HARDWARE REAL TIME CLOCK	YES		
DEVICES	USB 2.0 / MEMORY CARD MICROSD / RS485		
BUZZER	YES		
SIGNALLING LED	2 (FRONTALS)		
LIGHT SENSOR	YES (FRONTAL)		
MATERIAL	CONTAINER: SELF-EXTINGUISHING ABS FRONT: 1,1MM CHEMICALLY TREATED GLASS.		

100N MASTER 2 CHARACTERISTICS

ANALOGICAL INPUTS	5 CONFIGURABLE AS: (NTC) TEMPERATURE AMBIENCE, (NTC) TEMPERATURE PROBES FINISHED DEFROST.
DIGITAL INPUTS	12 CONFIGURABLE AS: MICRO DOOR; REMOTE STAND-BY; REMOTE DISABLING HUMIDITY; REMOTE DISABLING HOT; GENERAL ALARM; COMPRESSOR SAFEGUARD; HUMIDIFIER ALARM; FAN SAFEGUARD; GENERIC WARNING 1, 2 AND 3.
OUTPUTS RELAY	12 (N.1 30A AC1 /N.11 16A AC1) CONFIGURABLE AS: HOT, COLD, HUMIDIFYING, DEHUMIDIFYING, DEFROSTING, AIR EXCHANGING SHUTTER, EVAPORATOR FANS HIGH SPEED, EVAPORATOR FANS LOW SPEED, ALARM, ROOM LIGHT, FINISHED PROGRAMME ADVISE, ADVANCE OVEN IGNITION.
ANALOGICAL OUTPUTS	3 (0-10 V) CONFIGURABLE AS: SPEED EVAPORATOR FANS.

PLUS100 PAN

Electronic controller designed for pauseleavening rooms. Work cycles easily programmed via user-friendly interface. Luminous graphics indicate progress of program being executed.



APPLICATIONS

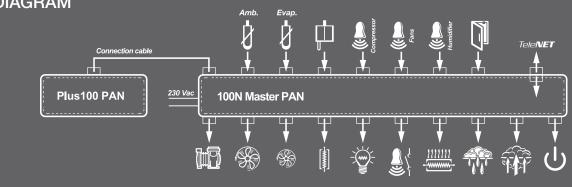
- Cabinets, counters and pause-leavening rooms for small and large bakeries and confectionaries.
- Can replace other pause-leavening controls on existing plants.

FUNCTIONS

- Neutral-zone temperature and humidity control.
- Programming of four work cycles.
- Double fan speed.
- Hot and cold manual cycles.
- Management of cooling, storage, leavening and product-ready settling phases.
- Clock and calendar to set product-ready time.
- Luminous synoptic display indicating program progress.

MAIN CHARACTERISTICS

- The Plus100 PAN electronic controller consists of the 100N Master PAN unit, on which all the electrical connections are made, and the keyboard/ display, which features a large LCD screen providing complete information on room status.
- The overall unit allows control of cold, heat, ventilation, room light, humidification, dehumidification, defrosting and alarms via control of the NTC ambient and evaporator sensors and the 4-20 mA humidity sensor inputs.
- Compressor and fan safety devices, door switch, humidifier alarm.
- Special power boards complete with the Plus100 PAN controller can be supplied according to customer-specified requirements.



CONNECTION DIAGRAM

100N MASTER PAN

TECHNICAL CHARACTERISTICS

DIMENSIONS

LOAD TYPE

PROTECTION RATING POWER SUPPLY

RANGE OF READING STATUS INDICATORS ALARM SIGNALS

AMBIENT PROBE

EVAPORATOR PROBE

FANS PROTECTION

DOOR SWITCH

COMPRESSOR

HOT HEATERS

ROOM LIGHT

ALARM RELAY STAND-BY CONTROL

HUMIDIFIERS ALARM

DEFROSTING HEATERS

ENABLE HUMIDIFIERS

SUPERVISION SYSTEM

ENABLE DEHUMIDIFIERS

COMPRESSORS PROTECTION

CONDENSER FANS (DOUBLE SPEED)

WORKING TEMPERATURE

RELATIVE AMBIENT HUMIDITY





- 71 —

PRESENT

PRESENT

PRESENT PRESENT

1500 W (2 HP)

1500 W (AC1)

800 W (AC1)

1500 W

500 W

500 W

TELENET

OUTPUTS

PLUS100 PAN



0 PAN

		_
	PLUS100 PAN	
	100N MASTER PAN: 175 x 121,50 x 71 mm PLUS100 PAN: 210 x 110 x 35 mm	PLUS10
	1 Kg	- /ims /
	IP 55 (KEYBOARD/DISPLAY)	
	230 V AC ±10% 50/60 Hz	
	SINGLE-PHASE	
	-5 ÷ +50°C	
	-10 ÷ +70°C	
	< 90% Rh	
	-45 ÷ +45°C	
	DISPLAY LCD WITH BACKLIGHT	
	DISPLAY + BUZZER	
INF	PUTS	
	NTC 10 KΩ	
	NTC 10 KΩ	100N M
	4 ÷ 20 mA (0 ÷ 100% Rh)	

ION MASTER PAN

VISION 2PLT

Electronic control for double system management with the possibility of inserting an environment secondary probe to ensure the proper operation of the system in case of environment main probe failure. Can manage up to two compressors and two evaporators, operating in call rotation mode (for even utilisation) or with a double set-point.

Defrosts can be executed in real time clock mode.

Version with 100Master and remote telephone lead-connected keyboard/display.

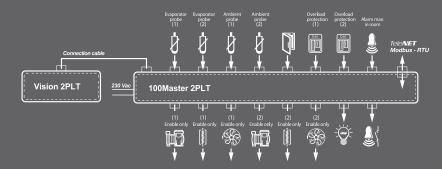


APPLICATIONS

- Low temperature rooms with double safety system.
- Room with single motor condenser unit and double evaporator.

MAIN CHARACTERISTICS

- Single or double environment security probe.
- Single set-point with 2-system control and delayed start of second system, compressor rotation.
- Double set-point for gradual application of refrigeration power.
- Real time clock defrosts with one or two evaporators, each with end-of-defrost sensor.
- Display of ambient temperature, evaporator temperature, systems status.
- The Plus200 2PLT electronic controller allows complete control of all the units on a double-system refrigeration plant.
- Control of up to two compressors, double evaporator (fans and defrost elements) and room light.
- Double evaporator control occurs separately with double end-of-defrost sensor.
- Safety devices for the two systems are separate and room light can be controlled by door switch.
- Alarm relay fitted as standard.



CONNECTION SCHEME

DOUBLE SYSTEM SINGLE-PHASE VISION SERIES

100N MASTER 2PLT

VISION 2PLT



TECHNICAL CHARACTERISTICS	VISION 2PLT	
DIMENSION	100N MASTER: 175 x 121,50 x 71 mm VISION: 158 x 70 x 32 mm	
WEIGHT	1 Kg	
PROTECTION RATING	IP 65 (KEYBOARD/DISPLAY)	
POWER SUPPLY	230 V AC ± 10% 50/60 Hz	
LOAD TYPE	SINGLE-PHASE	
WORKING TEMPERATURE	-5 ÷ +50°C	
STORAGE TEMPERATURE	-10 ÷ +70°C	
RELATIVE AMBIENT HUMIDITY	< 90 % Rh	
RANGE OF READING	-45 ÷ +99°C	
DEFROSTING	ELECTRICAL	
STATUS INDICATORS	DISPLAY LCD (WITH BACKLIGHT)	
ALARM SIGNALS	DISPLAY + BUZZER	
INPUTS		
AMBIENT PROBE 1	NTC 10 KΩ	
AMBIENT PROBE 2	NTC 10 KΩ	
EVAPORATOR PROBE 1	NTC 10 KΩ	
EVAPORATOR PROBE 2	NTC 10 KΩ	
COMPRESSOR PROTECTION 1	PRESENT	
COMPRESSOR PROTECTION 2	PRESENT	
MAN IN COLD-ROOM ALARM	PRESENT	
DOOR SWITCH	PRESENT	
OU	TPUTS	
COMPRESSOR 1	1500 W (2HP)	
COMPRESSOR 2	750 W (1HP)	
DEFROST 1	1500 W (AC1)	
DEFROST 2	1500 W (AC1)	
EVAPORATOR FANS 1	500 W	
EVAPORATOR FANS 2	500 W	
ROOM LIGHT	800 W (AC1)	
ALARM RELAY / AUX	PRESENT	
SUPERVISION SYSTEM	TELENET / MODBUS-RTU	



PLUS200 2PLT

Electronic control for double system management with the possibility of inserting an environment secondary probe to ensure the proper operation of the system in case of environment main probe failure. Can manage up to two compressors and two evaporators, operating in call rotation mode (for even utilisation) or with a double set-point.

Defrosts can be executed in real time clock mode. Version with 100Master and remote telephone leadconnected keyboard/display.



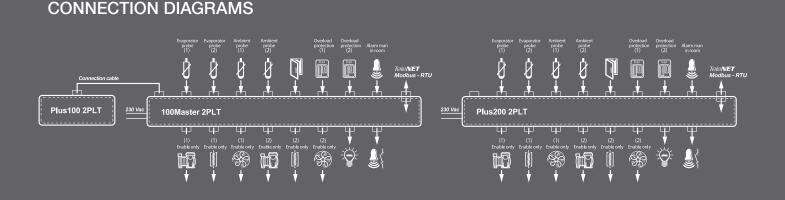
APPLICATIONS

- Low temperature rooms with double safety system.
- Room with single motor condenser unit and double evaporator.


MAIN CHARACTERISTICS

- Single or double environment security probe.
- Single set-point with 2-system control and delayed start of second system, compressor rotation.
- Double set-point for gradual application of refrigeration power.
- Real time clock defrosts with one or two evaporators, each with end-of-defrost sensor.

- Display of ambient temperature, evaporator temperature, systems status.
- The Plus200 2PLT electronic controller allows complete control of all the units on a double-system refrigeration plant.
- Control of up to two compressors, double evaporator (fans and defrost elements) and room light.
- Double evaporator control occurs separately with double end-of-defrost sensor.
- Safety devices for the two systems are separate and room light can be controlled by door switch.
- Alarm relay fitted as standard.



DOUBLE SYSTEM SINGLE-PHASE PLUS SERIES



TECHNICAL CHARACTERISTICS	PLUS100 2PLT	PLUS200 2PLT	
DIMENSIONS	100N MASTER 2PLT: 175 x 121,50 x 71 mm PLUS100 2PLT: 203 x 193 x 79 mm	203 x 193 x 79 mm	
WEIGHT	1 Kg	1 Kg	
PROTECTION RATING	IP 65 (KEYBOARD/DI- SPLAY)	IP 65	
POWER SUPPLY	230 V AC ±10% 50/60 Hz	230 V AC ±10% 50/60 Hz	
LOAD TYPE	SINGLE-PHASE	SINGLE-PHASE	
WORKING TEMPERATURE	-5 ÷ +50°C	-5 ÷ +50°C	
STORAGE TEMPERATURE	-10 ÷ +70°C	-10 ÷ +70°C	
RELATIVE AMBIENT HUMIDITY	< 90% Rh	< 90% Rh	
RANGE OF READING	-45 ÷ +99°C	-45 ÷ +99°C	
DEFROSTING	ELECTRICAL	ELECTRICAL	
STATUS INDICATORS	DISPLAY LCD WITH BACKLIGHT	DISPLAY LCD WITH BACKLIGHT	
ALARM SIGNALS	DISPLAY + BUZZER	DISPLAY + BUZZER	
INPUTS			
AMBIENT PROBE 1	NTC 10 KΩ	NTC 10 KΩ	
AMBIENT PROBE 2	NTC 10 KΩ	NTC 10 KΩ	
EVAPORATOR PROBE 1	NTC 10 KΩ	NTC 10 KΩ	
EVAPORATOR PROBE 2	NTC 10 KΩ	NTC 10 KΩ	
COMPRESSOR PROTECTION 1	PRESENT	PRESENT	
COMPRESSOR PROTECTION 2	PRESENT	PRESENT	
MAN IN COLD-ROOM ALARM	PRESENT	PRESENT	
DOOR SWITCH	PRESENT	PRESENT	
	OUTPUTS		
COMPRESSOR 1	1500 W (2 HP)	750 W (1 HP)	
COMPRESSOR 2	750 W (1 HP)	750 W (1 HP)	
DEFROST 1	1500 W (AC1)	1500 W (AC1)	
DEFROST 2	1500 W (AC1)	1500 W (AC1)	
EVAPORATOR FANS 1	500 W	500 W	
EVAPORATOR FANS 2	500 W	500 W	
ROOM LIGHT	800 W (AC1)	800 W (AC1)	
ALARM RELAY / AUX	PRESENT	PRESENT	
SUPERVISION SYSTEM	TELENET / MODBUS-RTU	TELENET / MODBUS-RTU	

Available also version 100N Master and remote telephone leadconnected keyboard/display.

100N MASTER 2PLT



ECP APE 03

Man in cold room alarm kit: consisting of control unit with acoustic / visual warning, comes complete with buffer battery and luminous emergency inroom pushbutton.

The kit allows a person trapped inside the cold room to activate an acousticluminous alarm installed outside the room and so call for help. The system will work even in the event of a temporary power cut thanks to the buffer battery on the external unit.

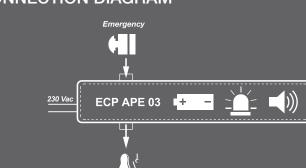


APPLICATIONS

• "Man in room" safety system for low-temperature rooms.

MAIN CHARACTERISTICS


- Emergency pushbutton to be fitted inside cold room. This is a luminous mushroom-shaped pushbutton with a N.C. contact. The pushbutton is illuminated by LEDs, thus making it easy to find even in the dark.
- Acoustic-visual alarm control unit to be fitted outside the room. Features a siren and a flashing light and a buffer battery to provide power in the event of a black-out. Also has a clean contact (closed when alarm is active) that can be used to inhibit refrigeration, switch on the interior room light or activate other devices such as a dialler for remote alarm activation.



CONNECTION DIAGRAM

MAN IN COLD ROOM ALARM

88 | 89



TECHNICAL CHARACTERISTICS	ECP APE 03
DIMENSIONS	PUSHBUTTON: 68 x 68 x 53 mm - CONTROL UNIT: 203 x 193 x 79 mm
WEIGHT	2 Kg
MAIN POWER SUPPLY	230 V AC 50 Hz
MAX CONSUMPTION ON MAIN POWER SUPPLY	20 mA
BUFFER BATTERY	12 VDC NI-MH 1300 mAh COMPLETE RECHARGE TIME: 110 H
AUTONOMY	WITH 230 V AC POWER OFF (OPERATION WITH CHARGED BUFFER BATTERY: ABOUT 14H) WITH 230 V AC POWER ON: UNLIMITED
EXTERNAL MODULE	IP 43 PROTECTION RATING
WORKING TEMPERATURE	-5 ÷ +45 °C
ACOUSTIC CHARACTERISTICS	TYPE: PIEZOELECTRIC - SOUND POWER: 95 dB AT 1 M
VISUAL WARNING	RED FLASHING LED 12 V DC
IN-ROOM EMERGENCY PUSHBUTTON	IN-ROOM EMERGENCY PUSHBUTTON RED FLASHING LED 12 V DC N.C. CONTACT KEYBOARD WITH IP 65 PROTECTION RATING OPERATING TEMPERATURE: -25 - +70°C
AUXILIARY RELAY	8A AC1 (CONTACT CLOSES WHEN ALARM IS SWITCHED ON)

PLUS EXPERT DL3 DATALOGGER

Three-channels temperature recorder which allows, for each channel, to monitor and record, at regular intervals, temperature, digital input status and alarm events. It allows visualization of registered data directly on the LCD display or theirs download on personal computer by an SD memory card.



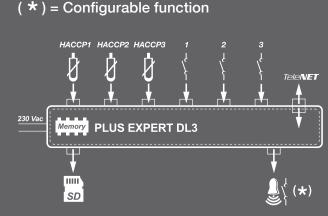
APPLICATIONS

• Datalogger function up to 3 temperatures and 3 digital inputs for storage and distribution cold rooms of deep-frozen food products.

OPTIONS

 SD (Secure Dlgital[™]) memory card for temperatures recorded data transfer onto personal computer.

CONNECTION DIAGRAM



MAIN CHARACTERISTICS

- EN 12830 compliant
- Allows up to three temperatures within the -45°C -+45 °C interval to be recorded at regular intervals and until three digital inputs.
- Temperatures visualization up to 1 year with cyclic memory (only the oldest data are overwritten).
- Recorded temperatures can be displayed on the LCD screen.
- The temperature alarm and digital inputs history can be viewed separately to keep track of past alarms (as requested by HACCP).
- Secure Digital[™] slot built into controller for data downloads.
- TeleNET SD free software to download data on personal computer.
- The ABS housing can easily be installed and wallmounted and features an IP65 protection rating.
- Calibration certificate enclosed.

DATALOGGER EXPERT SERIES



TECHNICAL CHARACTERISTICS	PLUS EXPERT DL3
BOX DIMENSIONS	262 X 168 X 97 mm
WEIGHT	1 Kg
PROTECTION RATING	IP 65
POWER SUPPLY	230VAC ±10% 50/60 Hz
WORKING TEMPERATURE	0 ÷ +50 °C
STORAGE TEMPERATURE	-20 ÷+60 °C
RELATIVE AMBIENT HUMIDITY	< 90% Rh
RANGE OF READING	-45 ÷+45 °C
TEMPERATURE INDICATOR	LCD DISPLAY WITH BACKLIGHT
ALARM SIGNALS	DISPLAY + BUZZER
MAXIMUM NUMBER OF READINGS WITHOUT OVERWRITE	1 YEAR (CYCLIC MEMORY)
	INPUTS
AMBIENT PROBE	3 X NTC 10K 1%
DIGITAL INPUT	N°3 DIGITAL INPUTS
	OUTPUTS
ALARM RELAY	PRESENT
SUPERVISION SYSTEM	TELENET
DESIGNATION	
STANDARD REFERENCE	EN 12830
SUITABILITY	S (STORAGE)
LOCATION	A
ACCURACY CLASS	1
MEASUREMENT RANGE	°C

TELENET

TeleNET is an application for the monitoring and supervision of refrigeration and conditioning systems controlled by Pego electronic instruments.

The network of instruments channels the data onto a personal computer where it is possible to display and print reports, manage alarms, modify operating parameters and monitor the whole system.



APPLICATIONS

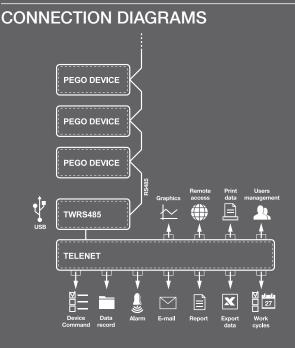
- Monitoring and supervision of refrigeration and conditioning systems.
- Automatic control of work cycles.
- Recording of physical parameters (temperature, humidity, pressure, CO₂ etc.).
- Industrial cooling, storage, seasoning systems.
- Registration and consultation of data saved on Secure Digital card (for Pego electrical panel Plus Expert series).

MAIN CHARACTERISTICS


- Industrial supervision system for Pego electronic controls with RS485 output.
- Allows interaction with instruments.
- Suitable for local networks (LAN) in client/server configuration.
- Control of work cycles with automatic modification of parameters over time.
- Integrated data backup and restore.
- Remote system control.
- Home page can be configured to show selected instrument data.
- Customised graphics with parameters comparison.
- Possibility to print the registered data or export them in Excel format.
- Alarms navigator.
- A differentiated alarm management and trasmission of e-mails to mobile phones and computers to inform user of alarm activation/deactivation.
- User-friendly programme updating with download from PEGO website.
- No limit to connectable instruments with the addition of TWRS485 interfaces (unique interface available for connection up to 64 instruments).

SYSTEM REQUISITES

- Operating system: Windows XP SP3 or Windows Vista, Windows 7, Windows 8.
- RAM memory recommended 4 GB.
- Hard disk 10 GB available space.
- Min. resolution 1024x768 24 bit (recommended 1280x1024 32 bit).
- N. 1 USB port to 2TWRS485 interface.
- N. 1 USB port for License Key.
- 2 Ghz processor or higher.



MONITORING AND SUPERVISION SYSTEMS **TELENET SERIES**





TECHNICAL CHARACTERISTICS	TELENET
TWRS485 INTERFACE DIMENSION	210 X 200 X 48 mm
TWRS485 INTERFACE WEIGHT	0,5 Kg
NUMBER OF CONNECTABLE INSTRUMENTS	UNLIMITED (SUBJECT TO VERIFICATION OF AVAILABLE CONNECTION LINE CAPACITY AND HARDWARE RESOURCES)
ALARM RELAYS	REQUIRE TWMA
SAMPLED VARIABLES PRINT-OUT	PRESENT
GRAPHICS PRINT-OUT	PRESENT
EVENT HISTORY	PRESENT
SAMPLING INTERVAL	FROM 1 MIN
DATA EXPORT	PRESENT
MANAGE ALARMS / SEND E-MAIL	PRESENT
AUTOMATIC WORK CYCLES	PRESENT
CLIENT/SERVER	PRESENT
USER MANAGEMENT BY PASSWORD AND AUTHORISATION LEVELS	PRESENT

Screenshot demonstration of TeleNET monitoring system





.

-

Working

TWM3 T P UR

3-channel analogue acquisition module for temperature, pressure and relative humidity detection to be connected to a TeleNET supervision network or with Modbus-RTU protocol.

Each analogue input can be set autonomously to read the desired size. The on-board display allows you to view the read measurements and is easy to configure.



APPLICATIONS

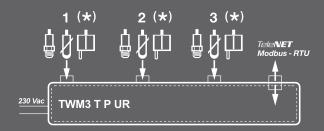
- HACCP temperature monitoring.
- Test rooms/benches.
- Temperature/humidity/pressure monitoring.


MAIN CHARACTERISTICS

- Independent configuration of 3 analogue inputs to read temperature, pressure or relative humidity.
- Display with keyboard to view read measurements and to configure the instrument.
- Preset module to read 3 temperatures with supplied NTC probes.
- Pre-setting of analogue channels on demand by customer.
- Power supply 230Vac.
- RS485 serial connection with Modbus-RTU or Telenet protocol.

CONNECTION DIAGRAM

 (\star) = Configurable function





TECHNICAL CHARACTERISTICS	TWM3 T P UR	
DIMENSIONS	105x121,5x71 mm	
WEIGHT	0,5 Kg	
POWER SUPPLY	230 V AC ± 10% 50/60 Hz	
ABSORBED POWER	5 VA MAX	
WORKING TEMPERATURE	-5 ÷ +50°C	
STORAGE TEMPERATURE	-10 ÷ +70°C	
RELATIVE AMBIENT HUMIDITY	< 90 % Rh	
DISPLAY	3-DIGIT WITH SIGN, DECIMAL POINT AND LED STATUS INDICATORS	
CONNECTION	SCREW REMOVABLE CLAMPS	
INPUTS		
ANALOGUE	N° 3 CONFIGURABLE ANALOGUE INPUTS TO READ TEMPERATURE, PRESSURE OR RELATIVE HUMIDITY	
OUTPUTS		
SUPERVISION SYSTEM	TELENET / MODBUS-RTU	



Acquisition module with 3 digital inputs and a relay output to be connected to a TeleNET supervision network or with Modbus-RTU protocol.

Each digital input can be set autonomously to acquire states or alarms and the relay can be remote-controlled. The on-board display allows you to view the states and is easy to configure.



APPLICATIONS

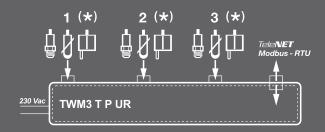
- States or alarms monitoring.
- Test rooms/benches.


MAIN CHARACTERISTICS

- Independent configuration of 3 digital inputs for acquisition of states or alarms.
- Configurable relay output for the combined drive of one or more inputs.
- Display with keyboard to view states and to configure the instrument.
- RS485 serial connection with Modbus-RTU or Telenet protocol.
- Power supply 230Vac.

CONNECTION DIAGRAM

 $(\star) = Configurable function$





TECHNICAL CHARACTERISTICS	ТѠӍӠЮ	
DIMENSIONS	105x121,5x71 mm	
WEIGHT	0,5 Kg	
POWER SUPPLY	230 V AC ± 10% 50/60 Hz	
ABSORBED POWER	5 VA MAX	
WORKING TEMPERATURE	-5 ÷ +50°C	
STORAGE TEMPERATURE	-10 ÷ +70°C	
RELATIVE AMBIENT HUMIDITY	< 90 % Rh	
DISPLAY	3-DIGIT WITH SIGN, DECIMAL POINT AND LED STATUS INDICATORS	
CONNECTION	SCREW REMOVABLE CLAMPS	
INPUTS		
DIGITAL	N° 3 DIGITAL INPUTS	
OUTPUTS		
RELAY	N.O. 8(3)A / 250V	
SUPERVISION SYSTEM	TELENET / MODBUS-RTU	



EXPERT GSM module sends an alarm phone call to report the anomaly of the cold room.

It's able to send all the alarms of the cold room and also the power supply break.

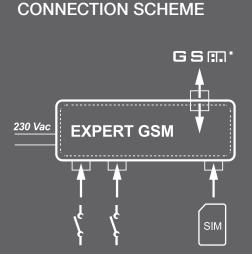


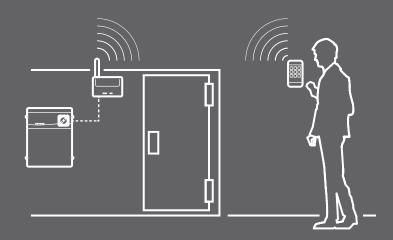
APPLICATIONS

- The module is fully integrated in the series ECP 200 EXPERT and ECP 300 EXPERT and it can be applied on all PEGO electrical boards with alarm output.
- Easy integration into existing systems.

MAIN CHARACTERISTICS

- Sending alarms up to 10 phone numbers.
- Easily programmable via SMS.
- Two digital inputs to activate the alarm.
- 230 VAC power supply with rechargeable Li-lon battery to indicate the lack of power supply (battery optional).
- GSM quad-band (850/900/1800/1900 MHz).
- Requires SIM card (not included).
- DIN rail mounting.
- Antenna included with option for remote mounting.





MONITORING AND SUPERVISION SYSTEMS EXPERT GSM

98 | 99



TECHNICAL CHARACTERISTICS	EXPERT GSM	
DIMENSION	107x71,3x39,3 mm	
POWER SUPPLY	230 V AC ± 10% 50/60 Hz	
WORKING TEMPERATURE	-5 ÷ +50°C	
STORAGE TEMPERATURE	-10 ÷ +70°C	
RELATIVE AMBIENT HUMIDITY	< 90 % Rh	
CONNECTION	FIXED SCREW CLAMPS WITH CROSS-SECTION FROM 0.2 TO 2.5 MM ²	
INPUTS		
DIGITAL	N° 1 NO DIGITAL INPUT N° 1 NC DIGITAL INPUT	
OUTPUTS		
GSM BAND	850 / 900 / 1800 / 1900 MHZ	





VIA PIACENTINA 6/B 45030 OCCHIOBELLO (ROVIGO) ITALY TEL (+39) 0425 76 29 06 FAX (+39) 0425 76 29 05 E-MAIL INFO@PEGO.IT WWW.PEGO.IT

The images and technical characteristics descripted in this book are purely indicative. Pego is not responsible for any changes following the pubblication of this volume.